

Phonetics & Phonology

0 - 1 - 2 - 3 - 4 - 5 6 - 7 - 8 - 9 - 1011 - 12 - 13 - 14

# Instructor

Annar Al-Máni

Phonetics & Phonology Instructor: Ammar Al-Ma'ani

### التمهيدية

#### **Orientation's Class**

#### Elements of The Orientation :

- 1- Course Overview
- 2- What's Phonetics and Phonology ?
- 3- Content of the Course
- 4- Course Syllabus
- 5- Objectives of the Course
- 6- Main Textbook & Recommended References
- 7- Contact

#### **Course Description:**

This course will deal with the astonishing variety of sounds used in the world's languages. We will begin with the mechanism used to produce sounds: the vocal tract. We will then explore the sounds with which we are most familiar: those of English. We will learn not only how the consonants and vowels are produced, but what their acoustic forms are like. On close inspection, some of the sounds of English may not be as familiar as we thought. Certain properties will be found to recur in sounds, and as we extend our view to the realm of all possible sounds in language, we will use these properties as guides in organizing and understanding sound.

#### **Course Description :**

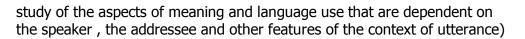
Beyond the sequences of sounds with which we are familiar, we will also turn our attention to properties such as intonation and rhythm in speech. These too are elements which vary in systematic ways across the world's languages. As we turn to questions of how sounds are combined and organized into syllables and words, we will begin to uncover the rule-like nature of sound systems, and we will attempt to identify patterns both across and within languages.

#### Let's consider these pieces of information first...:

- PHONE: A speech sound in a language
- SPEECH: the ability to **talk**, the activity of **talking**, or a piece of **spoken** language
- LANGUAGE: a system of communication consisting of sounds, words and grammar, or the system of communication used by the people of a particular country
- LINGUISTICS: the systematic study of the structure and development of language in general or of particular languages

The LINGUISTIC study of language includes:	
- The study of the STRUCTURE OF SENTENCES	SYNTAX
(categories like nouns, verbs, & rules governing the structure of phrases,	
clauses and sentences)	
The study of the STRUCTURE OF WORDS	<b>MORPHOLOGY</b>
(parts of the word, such as affixes)	
- The study of MEANING	SEMANTICS
(the meaning of words and the relationship between word meanings, and the	
way they combine to give the meanings of sentences)	
- The study of HOW TO USE WORDS	LEXICOLOGY
(the words of a language, their pronunciation and their meaning)	·
- The study of LANGUAGE, MEANING & CONTEXT	<b>PRAGMATICS</b>
(the influence of situation on the interpretation of what people say; the	

**JDIII** 



### The study of SPEECH SOUNDS OR PHONES

PHONETICS AND PHONOLOGY



### **General Information about Phonetics and Phonology:**

Every language has a small number of regularly used sounds (vowels and consonants). We call these sounds PHONEMES.

#### Examples:

- The vowels in the words 'pin' and 'pen' are different phonemes
- The consonants at the beginning of the words 'pet' and 'bet' are also different phonemes

#### English spelling has a notoriously confusing nature. For this reason it is important to think of English pronunciation in terms of phonemes, and not in terms of letters of the alphabet.

#### Examples:

 The word 'enough' begins with the same vowel phoneme as that at the beginning of 'inept' and ends with the same consonant as 'stuff'



#### **PHONOLOGY**

It deals with how speech sounds are organised into patterns or systems for each individual language.



It deals with:	Three branches of P	honetics
How SPEECH SOUNDS are made	- ARTICULATORY	PHONETICS
How SPEECH SOUNDS are perceived	AUDITORY	PHONETICS
SPEECH SOUNDS and the physics involved	-ACOUSTIC	PHONETICS

# **But...**

#### Why is it important to learn about Phonetics and Phonology?

Because you are going to work with the English language at an advanced level as TEACHERS, TRANSLATORS-INTERPRETERS or RESEARCHERS...

# ...and...

... you will need the deeper understanding provided by the study of Phonetic and Phonological theory to understand the principles regulating the use of sounds in spoken English.

# Content of the Course :

- The Sounds of English: Manners and places of articulation
- Vowels and Consonants: segmentation and transcription
- Suprasegmental features: pitch, stress, and intonation at single sound and sentence levels
- The International Phonetic Alphabet (IPA) and Received Pronunciation (RP)
- English Phonemes, allophones and consonants clustering
- Formation of phonological rules

#### **Course Syllabus :**

- Places of Articulation & Manners of Articulation
- Definition of Phonemes & English Phonemes
- English Vowels (Short & long) (R.P) & Diphthongs, Triphthongs,
- Phonetic Transcription (R.P) and symbols
- Syllable; strong and weak,
- Suprasegmental feature & Stress ; simple words, complex word stress, sentence level, placement of stress within the word
- Rhythm, Assimilation, Elision, Linking, Aspects of connected speech
- Intonation

# **Course Objectives:**

#### Upon completing the course, students are expected to:

- Identify speech organs; their locations and functions.
- Distinguished and produce all English sounds and their features
- Transcribe English sound, using phonetics symbols
- Discriminate, contrast and produce sounds and clusters that cause problems for Arabic Speakers in Isolation and in context, and
- Recognize, identify and produce supra-segmental features of English speech, such as stress, rhythm, intonation, weak and strong forms etc.

#### Main Textbook & Recommended References:

- Your Main Textbook
   English Phonetics & Phonology. A Practical Course. By Peter Roach (1997), Second Edition.
- Recommended Reference
   Ladefoged, Peter. A Course in Phonetics. Fourth Edition.

#### - Recommended Pronunciation Dictionaries :

1- Jones, D (1997). Cambridge English Pronouncing Dictionary (15<sup>th</sup> edition edited by Peter Roach and James Hartman.

2. Wells, J.C. (2000), Longman Pronunciation Dictionary, London: Longman.

#### Contact :

Instructor : Ammar Sultan Al-Ma'ani - Lecturer - English & American Literature - University of North Florida – USA Office Hours: To be Decided later On

Email: aalmaani@kfu.edu.s

# <u>ל שסר 4</u>

# -1-

# **Elements of the Lecture**

- Phonetics and Phonology and their types
- What Phonological knowledge permits a speaker to...
- Organs of Speech : The Vocal Tract, Parts of the Mouth, Glottis, Vocal Cords, Diagram of Human Head.
- The Concept of Phoneme

### **INTRODUCTION**

Definitions:

- Phonetics the study of the way humans make, transmit and receive speech sounds. Divided into three main branches:
- Articulatory phonetics the study of the
  - way the vocal organs are used to produce speech sounds.
- Acoustic phonetics- the study of the physical properties of speech sounds.
- Auditory phonetics- the study of the way people perceive speech sounds.

#### **Phonology**

The study of the sound system of languages, and of the general properties displayed by these systems. (Roach, 1999)

The systems of rules underlying the sound patterns in a language.

(Denham & Lobeck, 2010)

This involves knowing what sounds are or are not in the language and the rules that govern pronunciation.

# Read and analyse the following scripts:

Aiteyu–ah, nemmain wat debladigarmen say, mos Malaysians tok Manglish. Bekoswai? Bekos we all shai oni to spik proper English – afturds people ting we trying to action oni. But Manglish is best–la when you want to simply toktok like fren-fren la.

• You want to toktok osoken, no pobem, we gifchan you flers la. Simply lern by hart the list of popular Manglish words and phrases, and very soon oridi you can go round blarfing like tera oni

#### Phonological knowledge permits a speaker to

produce sounds that form meaningful utterances E.g. /n/ /æ/ /b/	- nab or ban	but not bna or nba
recognise foreign accent		
E.g. buffet origami pistachio		
make up new words		
E.g. /s/ /e/ /n/ /t/ -	sent, tens, nets, nest	
add appropriate phonetic segments to form		
plurals and past tenses		
E.g. plurals- books ros <mark>es</mark> ; past tense- picked took		
know what is or is not a sound in ones' language		
E.g. no word in Eng begins with the nasal /ŋ/		

# <u>ל אסר א</u>

# **Speech Organs and Articulation**

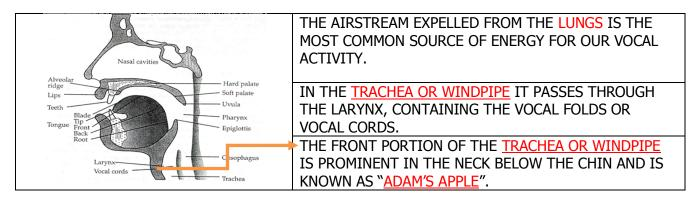
#### How are speech sounds made?

First, air coming from the lungs passes through the vocal tract, which shapes it into different speech sounds.

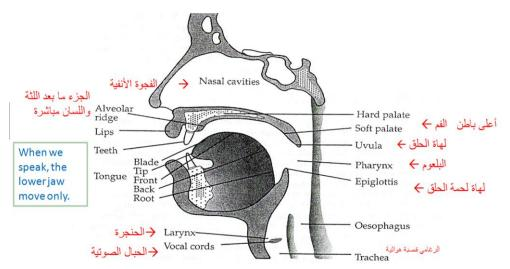
The air then exits the vocal tract through the mouth or nose or both.

The process by which air is made to move out of the lungs is called an **egressive pulmonic airstream.** All English sounds are produced in this manner.

# **HOW IS SPEECH POSSIBLE?**



# **ANOTHER VIEW**



# Seven main articulators

# 1. The pharynx

- A tube which begins just above the larynx.
- Top end is divided into two:
  - a) the back of the mouth
  - b) beginning of the way thru' the nasal cavity

#### 2. The velum or the soft palate

- The **velum** is raised so that air cannot escape through the nose.
- When the tongue is in contact with the lower side of the velum, *sounds(velar consonants)* such as /k/ and /g/ are produced.

#### 3. The hard palate

- often called the 'roof of the mouth'.
- has smooth curved surface.

#### 4. The alveolar ridge

- between the top front teeth and the hard palate.
- surface is covered with little ridges.
- sounds made by the tongue touching this area such as /t/ and /d/ are called *alveolar*.

#### 5. The tongue

- a very important articulator.
- Can be moved into many different places and different shapes.
- Parts of the tongue:

#### 6. The teeth

- consist of upper and lower teeth

- Sounds made with the tongue touching the front teeth such as /t/ and /d/ are called *dental.* 

#### 7. The lips can be

- pressed together to produce bilabial sounds, such as  $/ {\bf p} /$  and  $/ {\bf b} /$
- brought into contact with teeth to produce *labiodental* sounds such as **/f**/ and **/v**/
- can be rounded to produce lip-shape for vowels like /u:/

# The 7 articulators are the main ones but there are 3 others to remember

#### Larynx

a very complex and independent articulator. the larynx (Adam's apple) vibrates when you produced the voiced sound, /z/.

#### Jaws

- the movement of the jaws (especially the lower one) helps a lot in speaking.

#### Nose and nasal cavity

 very important part of our vocal apparatus of making sounds, specifically **nasal** sounds such as /**m**/,/**n**/, /**ŋ**/ 1 D III .

# THE CONCEPT OF "PHONEME"

#### What are these symbols?

	1:	I	υ	U:	Ia	e	I	
	e	Э	3:	<b>D:</b>	Ua	) )	I	JUG
	æ	ヽ	a	D	62	a	I	au
ALL DATE OF THE OWNER	P	Ь	t	d	15	d3	K	9
Contraction of the local date	f	$\checkmark$	Θ	ð	S	Z	5	3
	m	n	り	h	L	٢	~	/ J
	FTL		<u>'</u>	n	L	F	5	

They are called phonemic symbols (as opposed to phonetic symbols). Each one represents a PHONEME, that is, ONE specific <u>SIGNIFICANT</u> speech sound.

#### **Significant?**

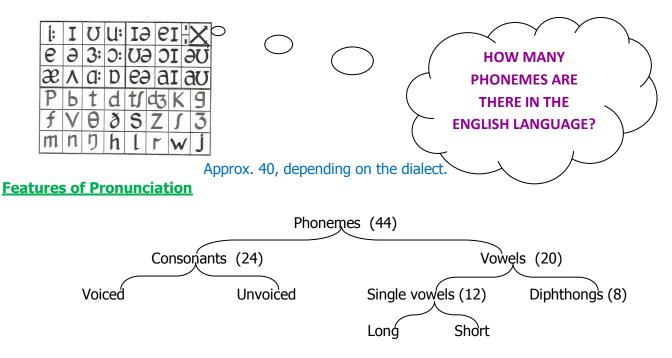
ŀ		U					
е	9	3:	Э:	Uá	90	I	ЭŪ
æ	٨	Q:	D	ea	90	I	au
P	Ь	t	d	tſ	dz	K	9
f	٧	θ	ð	S	Ζ	5	3
m	n	ŋ	h	L	٢	W	j

By "significant" we mean that each of these sounds can make a difference in the meaning of a word.


Take the case of **"map"** and **"cap"**. Phonemes /m/ and /k/ are significant from the moment they can alter the meanings of words.

#### **PHONEMES!!!**

A phoneme is the smallest contrastive unit in the sound system of a language. A phonene is a minimal unit that serves to distinguish between meanings of words. By convention, a phoneme is represented between /slashes/, e.g. /b/, /m/.



**JOID** 



### **Phonemes & Letters**

Do not necessarily have one to one sound correspondence

- Different letters one sound e.g. Letters `q' `c' `k' - /k/ in <u>q</u>uick, <u>c</u>all, <u>k</u>id
- One letter different sounds e.g. 'i'- /I/ in ink, /aI / in hind, /3□/ in irk
- Combination of letters one sound e.g.'wh' /w/ in <u>wh</u>en, 'ght' /t/ in night, 'gh' /f/ in laugh
- Letters silent e.g. bomber, almond, sign

أم سعد 4

#### **Consonants**

- The Place Of Articulation
- Manner of Articulation
- IPA Chart
- Terms: Phonemes, Allophones, minimal pairs, Complementary Distribution, Free variation.

-2-

- Consonants are sounds produced with some restriction or total closure in the vocal tract as the air from the lungs is pushed through the glottis out the mouth.
- 24 consonants in English (including /j/ & /w/)

#### **Description:**

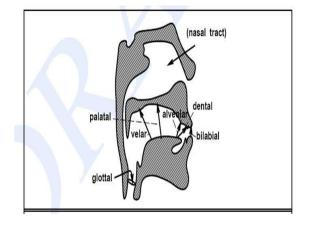
**Voicing:** Voiced (vibrated) or voiceless (non-vibrated) ? Manner of articulation Place of articulation

#### **Place of Articulation**

In <u>articulatory phonetics</u>, the **place of articulation** (also **point of articulation**) of a <u>consonant</u> is the point of contact where an <u>obstruction</u> occurs in the <u>vocal tract</u> between an **articulatory gesture**, an active <u>articulator</u> (typically some part of the tongue), and a passive location (typically some part of the roof of the mouth). Along with the <u>manner of</u> <u>articulation</u> and the <u>phonation</u>, this gives the consonant its distinctive sound.

#### Place of articulation (passive)

The passive place of articulation is the place on the more stationary part of the vocal tract where the articulation occurs. It can be anywhere from the lips, upper teeth, gums, or roof of the mouth to the back of the throat.



# 1. Bilabial or Labial

Labial: Consonants whose main restriction is formed by the two lips coming together have a bilabial place of articulation. In English these include [p] as in *possum*, [b] as in *bear*, and [m] as in marmot.

# Labial (/p/, /b/, /m/, :

- constriction (or complete closure) at lips
- the only unvoiced labial is /p/
- the only nasal labial is /m/ \_
- Labial consonants are consonants in which one or both lips are the active articulator.
- The Lower Lip and the Upper Lip press together .
- Sounds like : b, m, p, Ex. /m/ my /b/ book /p/ pen Note: The lower lip moves to the upper lip.

# 2. Labio-Dental (/f/, /v/):

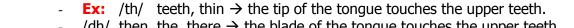
- The English labiodental consonants [v] and [f] are made by pressing the bottom lip against the upper row of teeth and letting the air flow through the space in the upper teeth.
- produced by constriction between lower lip and upper teeth
- in English, all labio-dental phonemes are \_ fricatives
- EX: /f/ fan, phone /v/ view, vision

# 3. <u>Dental (/th/, /dh/)</u>:

# - Dental: Sounds that are made by placing the tongue against the teeth are

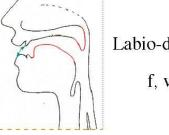
**dentals.** The main dentals in English are the [th] of thing or the [dh] of though, which are made by placing the tongue behind the teeth with the tip slightly between the teeth.

- produced by constriction between tongue tip and upper teeth (sometimes tongue tip is closer to alveolar ridge)
- in English, all dental phonemes are fricatives



/dh/ then, the, there  $\rightarrow$  the blade of the tongue touches the upper teeth.



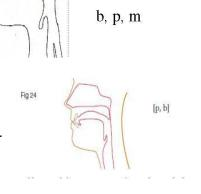


Labio-dental

f, v

Interdental

θ, ð



Labial



# 4. <u>Alveolar (/t/, /d/, /s/, /z/, /n/, /l/)</u>:

- <u>Alveolar:</u> The alveolar ridge is the portion of the roof of the mouth just behind ALVEOLAR the upper teeth. Most speakers of American English make the phones [s], [z], [t], and [d] by placing the tip of the tongue against the alveolar ridge. The word cooronal is often used to refer to both dental and alveolar.
- tongue tip is at or near alveolar ridge
- a large number of English consonants are alveolar
- /I/ before vowel is "light" /I/, after vowel is "dark" /I/.
- /t/ table /d/ door /s/ see /z/ zoo /n/ nose /i/ eye

# 5. <u>Palato-Alveolar (/sh/, /zh/, /ch/, /jh/, /r/):</u>

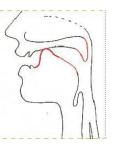
- The palato-alveolar sounds [sh] (shrimp),
   [ch] (china), [zh] (Asian), and [jh] (jar) are made with the blade of the tongue against this rising back of the alveolar ridge
- tongue is between alveolar ridge and hard palate
- 2 fricatives, 2 affricates, 1 retroflex
- retroflex has "depression" midway along tongue
- the palato-alveolar fricatives tend to have strong energy due to weak constriction allowing large airflow

# 6. <u>Palatal (/y/):</u>

- Palatal: The roof of the mouth (the palate) rises sharply from the back of the alveolar ridge.. The palatal sound [y] of *yak is made by placing the front of the* tongue up close to the palate.
- produced with tongue close to hard palate
- "extreme" production of /iy/

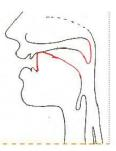
Ex. Yard, you, university, student

**Note:** Unimportant  $\rightarrow$  is common with the first two letters of (University), however, they sound differently.



Palatal

š, ž





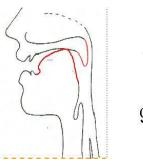
Alveolar

d, t, s, z, n

**U III O** 

# 7. Velar (/k/, /g/, /ng/):

- Velar: The velum or soft palate is a movable muscular flap at the very back of the roof of the mouth. The sounds [k] (*cuckoo*), [g] (goose), and [N] (kingfisher) are made by pressing the back of the tongue up against the velum.
- produced with constriction against velum (soft palate); the back of the tongue touches the velum (the soft palate)
- only plosives /k/ and /g/, and nasal /ng/
- Ex. /k/ car, cat, kind, key /g/ gas, goal, gear /ng/ playing, driving

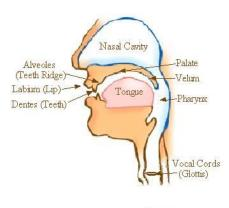


Velar

g, k, ŋ

# 8. <u>Glottal (/h/):</u>

- Glottal: (the *glottis* is the space between the vocal folds). A glottal stop is a speech sound articulated by a momentary, complete closing of the glottis in the back of the throat. It exists in many languages, as in English and Hawaiian <u>uh-oh, O'ahu</u>, <u>and ka'aina</u>.
- /h/ is the nominal glottal phoneme in English; in reality, the tongue can be in any vowel-like position
- the primary cue for /h/ is formant structure without voicing, an energy dip, and/or an increase in aspiration noise in higher frequencies.



Lungs

# Place of articulation (active):

- The articulatory gesture of the active place of articulation involves the more mobile part of the vocal tract. This is typically some part of the tongue or lips. The following areas are known to be contrastive:
  - 1. The lower lip (<u>labial</u>)
- 2. Various parts of the front of the tongue:
- The <u>tip of the tongue</u>
- The upper front surface of the tongue just behind the tip, called the blade of the tongue
- 3. The surface of the tongue *under* the tip
- In **bilabial consonants** both lips move, so the articulatory gesture is bringing together the lips, but by convention the lower lip is said to be active and the upper lip passive.

# **MANNER OF ARTICULATION – PLOSIVES:**

- Consonants are sounds which involve full or partial blocking of airflow. In English, the consonants are p, b, t, d, ch, j, k, g, f, v, th, dh, s, z, sh, zh, m, n, ng, l, r, w, and y. They are classified in a number of different ways, depending on the vocal tract details we just discussed.
- 1. Stops, also known as plosives. The air is blocked for a moment, then released. In English, they are p, b, t, d, k, and g.
  - a. Bilabial plosives: p (unvoiced) and b (voiced)
  - b. Alveolar plosives: t (unvoiced) and d (voiced)
  - c. Velar plosives: k (unvoiced) and g (voiced)

Aspiration – the blowing out of air for the voiceless plosives. We use both in English (pit vs poo), but it isn't a distinction that separates one meaning from another.

# FRICATIVES AND AFFRICATES:

- 2. Fricatives : 2. Fricatives involve a slightly resisted flow of air. In English, these include f, v, th, dh, s, z, sh, zh, and h.
  - a. Labiodental fricatives: f (unvoiced) and v (voiced)
  - b. Dental fricatives: th (as in thin -- unvoiced) and dh (as in the -- voiced)
  - c. Alveolar fricatives: s (unvoiced) and z (voiced)
  - d. Palatal fricatives: sh (unvoiced) and zh (like the s in vision -- voiced)
  - e. Glottal fricative: h (unvoiced)

Voiceless: / f /, / θ /, / s /, / ∫/, /h/ Voiced: / v /, / ð /, / z /, / ʒ /

3. Affricates: total closure of speech organs and air is released with friction

Voiceless: / ∬ / Voiced: / ♂ / *church judge* 

#### 4. Nasals:

Sounds are produced when air flow through the mouth is completely blocked and released through the nose.

<u>Voiced</u> : / m / , / n / , / ŋ / There are no voiceless nasals.

#### 5. LIQUIDS

**Liquids** are sounds with very little air resistance. In English, we have I and r, which are both alveolar, but differ in the shape of the tongue. For I, we touch the tip to the ridge of the teeth and let the air go around both sides. For the r, we almost block the air on both sides and let it through at the top. Note that there are many variations of I and r in other languages and even within English itself! Both / I / and / r / are voiced. red , led

# **<u>6. APPROXIMANTS – GLIDES</u>**

- Semivowels are sounds that are, as the name implies, very nearly vowels. In English, we have w and y, which you can see are a lot like vowels such as oo and ee, but with the lips almost closed for w (a bilabial) and the tongue almost touching the palate for y (a palatal). They are also called glides, since they normally "glide" into or out of vowel positions (as in woo, yeah, ow, and oy).
- Examples: / w / and / j / Both sounds are voiced. wed yet

# **IPA Chart:**

						P	lace of	of Ar	ticula	tion						
		Bila	abial	127.52	bio ntal	Int de	ter ntal	Alv	/eolar	1.162	veo- atal	Palatal	Velar		Glotta	
Manner of Articulation	Stop	p	b					t	d				k	g	?	
licu	Fricative			f	v	θ	ð	s	z	S	3				h	
Art	Affricate									tſ	dz					
of	Nasal		m						n					ŋ		
Jannei	Lateral Approximant								1							
~	Retroflex Approximant								1							
	Glide	м	w									j				
						Sta	ate of	the	Glotti	s						
V	oiceless							V	oiced							

# **PHONEMES**

- **Phoneme:** smallest significant unit of sound. **Contrast:** 

/ p / and / b /

'pin' and 'bin' are phonologically similar except for the first phoneme. The same applies to / s / and  $/ \int /$ , 'sip' and 'ship'.

- Minimal pairs- two different words which are identical in every way except for one sound sound segment that occurs in the same place in the string.

E.gs.: mat met ray lay /mæt//met/ /rei//lei/

If more than two words in a string, they are called minimal sets.

E.gs.: <u>sue</u>, <u>shoe</u>, <u>chew</u> <u>bib</u>, <u>bit</u> <u>bid</u> <u>big</u> /su://ju://tju://bib//bit//bid//big/</u> 

# **ALLOPHONES**

Allophone: a variant of a phoneme
 Example: the /p/ in `pil' is different though similar sound in `spil'.
 The difference is in the aspiration /p/ in `pit' can be transcribed /p<sup>h</sup><sub>I</sub> t/ with /p<sup>h</sup>/ indicating aspiration. What about `tap'?

Allophones occur only in certain positions within a word.

# ALLOPHONES COMPLEMENTARY DISTRIBUTION

Complementary distribution When two or more sounds do not occur in the same sound environment.

**E.g.:** /l/ at the end of a syllable – /bol/ and /l/ at the beginning of a syllable - /let/

# **ALLOPHONES FREE VARIATION**

Free variation - When a word is pronounced in two different ways – using two different phonemes but has no effect on the meaning

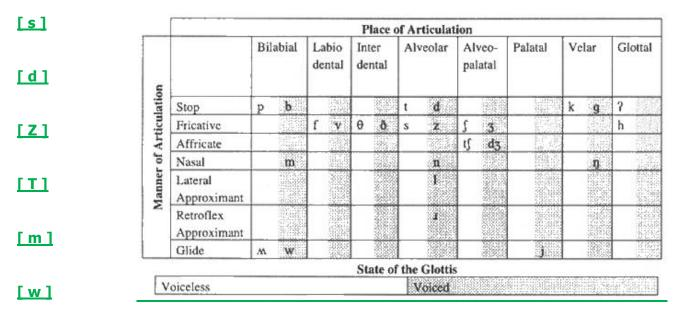
# **Examples:**

'either' - /aIðə/ or / i:ðə / 'ed' endings of the past tense 'tomato' - /təma:təʊ/ or /təmeItəʊ/

# Notes:\_\_\_\_\_







#### Give the consonant that the following descriptions correspond to.

voiced velar nasal			-				P	lace o	of Ar	ticulat	ion						
voiceless postalveolar affricate	-		Bil	abial		ibio ntal	Int der	er ntal	Alv	/colar	15	veo- latal	Palətal	Ve	lar	Glo	ottal
	rticulation	Stop	p	b		1252			1	đ			19	k	g	?	
voiced bilabial stop	licu	Fricative			f	Y	θ	ō	s	z	5	3				h	
	Art	Affricate									ış	dz			mitt		1.1
	of	Nasal		m		1018 6.095				n					ŋ		
voiceless velar stop	Manner	Lateral Approximant				States and a second				B.C.							
voiced alveolar fricative	4	Retroflex Approximant								1			2000 2010 2010				
		Glide	M	W				153					j				
voiced palatal glide	_						Sta	ate of	the	Glottis							
. 5	V	oiceless							X	oiced				912,95		1933	2012 2011

#### Say whether the following consonants are voiced or voiceless.

[z], [T], [b], [p], [D], [s]. [f], [v], [t], [d], [k], [g], [S] (this is the symbol for the sh of ship) ומ שפר 4



**3.** The following pairs of words are distinguished in pronunciation partly or solely according to whether they contain a voiced (vd) or a voiceless (vl) consonant. Say which is the crucial consonant in each case, and specify its voicing status.

pin, bin fail, veil

toll, dole gin, chin zoo, sue

wreath, wreathe ("in smiles") either, ether (a kind of gas) Aleutian, allusion.

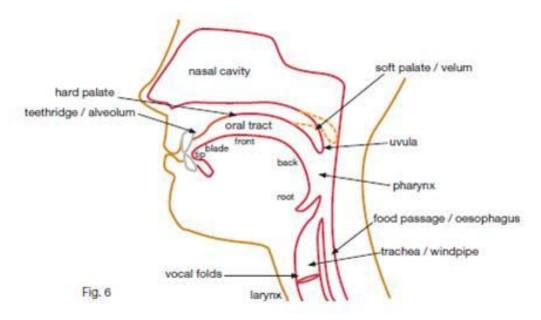
**4.** Changing the voicing of a single consonant in each of the following results in a different word. Which consonant and which word? (Sometimes there's more than one possibility. Concentrate on the pronunciation, not on the spelling.)

seal razor ice scarce ankle

dug bicker lunge

thigh Confucian

# Do you Remember the Vocal Tract?



# **Exercises:**

5. Show where the following are situated on this diagram of the upper vocal tract:

- blade of tongue,
   front of tongue,
   velum,
   pharynx,
   larynx,
   uvula,
   alveolum,
- 8. root of tongue.

Which of the following parts of the vocal tract are moveable?

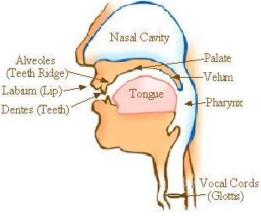
lips, 10ngue, alveolum, pharynx, velum, uvula, nasal caviry.

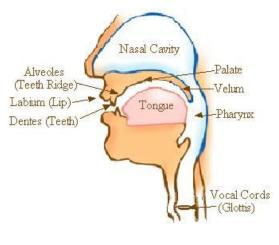
Say whether the following are TRUE or FALSE. If false, say what the correct statement should be.

- (a) The pharynx is a carrilaginous structure attached to the trachea.
- (b) The alveolum serves to open and close the entrance to the nasal cavity. Dentes (Teeth)
- (c) The lower front reeth are not involved in speech.
- (d) The uvula is the extreme tip of the soft palate.
- (e) Larynx is an alternative name for the teethridge.

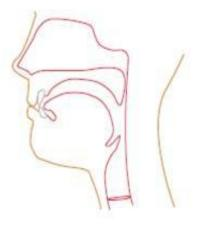


Lungs

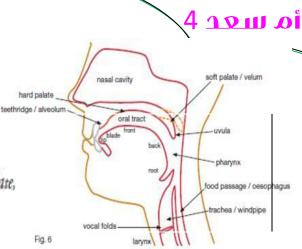












Give the technical names for the following:

wind-pipe, voice-box, space between the vocal cords, food-pipe, soft palate, teethridge, cavity at the back of the throat.

Resisting the temptation to look at the text again, place the following consonants in the appropriate square in Fig. 28 above (say the sound to yourself if in doubt). Voiceless and voiced pairs go next to one another in the same square (voiceless first).

Fig. 28

bilabial	dental	alveolar	velar

						P	lace o	f Ai	ticulati	ion						
		Bil	abial	1.11.11	nbio ntal	In de	ter ntal	Aŀ	veolar		veo- latal	Palatal	Ve	lar	Gl	ottal
Articulation	Stop	p	b.					t	d				k	9	?	
icu	Fricative			f	Y	θ	ð	s	Z	5	3			(Entry)	h	
	Affricate				1000 1000 1000					15	d3				1	対視
10	Nasal		m						n		4001X818 2740 R 24			ŋ		
Manner	Lateral Approximant				1000						AND					and a second
G	Retroflex Approximant				itin para				1							
	Glide	۸	w				1920 1920 1920				254,018 351,852	1.5		100.00		
						St	ate of	the	Glottis							
V	oiceless							ES.	/oiced			tarar bugan. Basar	140			01K3



Complete the following characterizations by inserting, in each case, two of the following terms: *voiced, voiceless, bilabial, dental, alveolar, velar.* N.B. voicing comes before place of articulation in such characterizations.

[b] is a	consonant
[k] is a	consonant
[d] is a	consonant
[t] is a	consonant.

Give the IPA consonant symbol corresponding to each of the following characterizations:

voiceless alveolar	
LANGERSON, MELSENSES	and the second local local second second local local second local second s

voiced velar \_\_\_\_\_

voiced dental

voiceless bilabial

The consonants in each of the following pairs are alike in some respects, but different in others. Specify the resemblances and differences. Example: [p] and [b]. Both are bilabial. Both are stops. [p] is voiceless, [b] is voiced.

- [z] and [d]
- [s] and [d]
- [t] and [k]
- [v] and [g]
- [b] and [β]
- [v] and  $[\beta]$
- [b] and [v]
- [s] and [f]



Insert these affricates in the appropriate places on the following chart: [ŋ], [ʤ], [ʤ], [ʤ].

bilabial	labio- dental	dental	alveolar	post- alveolar	pilatal	velar	uvular	pharyn- geal	glottal

Notes:\_\_





You'll recall that consonants are grouped according to certain "dimensions": Place of articulation, manner of articulation, etc. Vowels can also be grouped according to the dimensions along which they vary. The <u>Language Construction Kit</u> lists these dimensions as Height, Frontness, Roundedness,

# <u>Height</u>

How high is the tongue – i.e., how close to the roof of the mouth? This is usually divided into three positions, quite creatively named "High," "Mid," and "Low." :-) Say "Bee" or "You." That is High. Say "Cat" or "Father." That is Low. Say "Say" or "Show." That is Mid.

#### **Frontness**

What part of the tongue is involved; that is, what part is raised or lowered? Is it the part close to the front of the mouth, the back, or the center? These are ever-so-cleverly classified as "Front," "Central," and "Back." Front vowels are heard in "Bee," "Snake," and "Cat." Back vowels are heard in "You," "Show," and "Father." English has only two (some would lump them together and say only one) Mid vowels.

Essentially, it's the same sound but is classified as to whether it's used in a stressed or unstressed syllable. For stressed syllables, the Mid vowel is that which you hear in "Shut Up." The same sound, in an unstressed syllable, is the famous "Schwa Sound," which all English vowels very sneakily mutate into whenever you don't bother to put syllable stress on them. It's the sound of the first syllable in "about," for one example.

# **Roundedness**

In pronouncing these vowels, your tongue can't do it all alone; the position of the lips is also a consideration. Compare "See" and "Sue." Both have High vowels; "See" has a Front vowel and "Sue" a back vowel. What else differentiates them? It's the lip-rounding; for "See" you pull the corners of your mouth back tightly while for "Sue" you round them into a nice little "O"

#### Hint:

All vowels involve free passage of lung air through the upper vocal tract. (This is what distinguishes them from consonants, for which, as you began to see in the last chapter, there is always some obstruction above the level of the larynx).

The impediment to the airstream for vowels is located at the glottis, not in the supra-glottal tract: the vocal folds are in close enough contact for vibration to occur. The sound wave that this generates is amplified by the resonance of the cavities above the larynx.



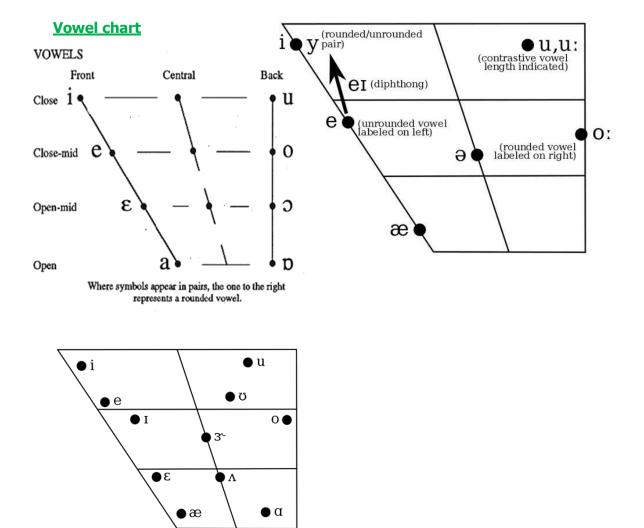
### Hint:

This means that vowels are normally voiced: "normally" because voiceless vowels are a possibility — they can best be thought of as whispered vowels. Although the vocal folds aren't actually vibrating for these, there's still sufficient constriction at the glottis for the airstream to be impeded and for turbulence (i.e. a sound wave) to be generated — you can feel this constriction if you say a few vowels in as loud a whisper as you can.

# **VOWELS**

They are sounds in which there is no obstruction to the flow of air as it passes from the larynx to the lips

They are classified on the basis of a close-open and front- back diagram.



Vowels
vowels ~Vowels ~Vowels
Simple vowels Diphthong
B
long vowels shart vowel.
A long vowels « strong »
A rong towers
1-/i:/ Feel / Pi:L/
need /ni:d/
Free / Prist meat / mist /
meet/mist1
2_/a:/path/pa:A/
Pother 1P=zarl
Pather >/Pa:32-/

Classifying vowels is in large part a matter of specifying tongue positions. Here is the diagram for *heed* (*i*-type vowel). The surface of the tongue is high in the mouth — close to the hard palate, but not close enough for the airflow to be impeded, which would turn the vowel into a consonant.

Fig. 7

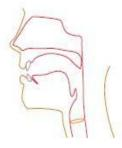
heed

had

[i] is said to be a high vowel.

For *had*, the tongue is low in the mouth — almost flat; the mouth is much more open inside than for *heed*.

Fig. 8



[a] is said to be a low vowel.

أم لللعد



Long E Sound		
2	Bee	
33	12	
	(Long E)	Stud us
Key Key	Feet	
		00
<u>3-12:1</u>	all	-/2:1/
	Pour	-/PD=/
	walk	- /wask/
	bought	>/bost/
	P	
4_/u:/	refuse	p/repju=7/
-	Soup	-JSUSP/
		> /pu=L/
	1	- / (
5-13:1	airl	0/93:1/
		/b3:rd/
	earth	3::0/

Now the [u] of who'd is also a high vowel. What makes it different in quality from [i]?

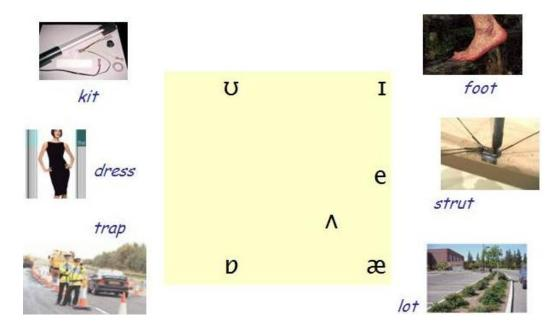
7 who'd

Fig. 9

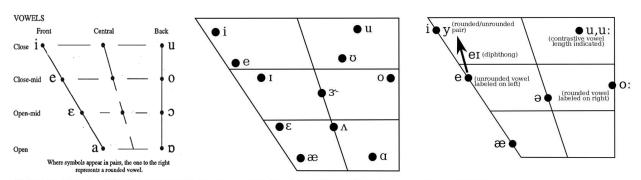
short vowels R hit >/hlt This als, >/Igzen/ e xam 1 est /nest/ nest 101 9 lentar/ enterne ver Fig. 10 [i] high + front [u] high + back [a] low + front /Kaet/ 2 1301 Cat 1 haet1 hat >/xnd/ and bat but gun Jana duck - Idnk/

ל משבר 4

5/0/ dog /dog/ shop /jop/ strong strong/ put /put/ 5-10/ look /LUK/ books /buks/ box /burks/ 7-12/ aplay / 2pleI/ again Degezn/ asleep / aslisp/ apartment / apartmant/



<u>מ שפר 4</u>



Again without looking at the text, say whether the following statements are true or false. Correct any that are false.

- a. [a] is a high back vowel.
- b. [i] is a high front vowel.
- c. [u] is a low back vowel.
- d. [a] is a low front vowel.

Practise using the alternative terminology:

- a. Which is [i], open or close?
- b. Which is [u], open or close?
- c. Which is [a], open or close?

Match the articulatory terms in the first column with the descriptions in the second column

- a. low "surface of tongue raised towards hard palate"
- b. open "tongue advanced"
- c. front "tongue retracted"
- d. high "narrow oral cavity"
- e. back "tongue flat"
- f. close "wide oral cavity"

Notes:\_

أم لللعد

4 10	أم للا 
ak<ظة :	
عند هذه الصورة 🎨 توجه للبوربونت	

. وانقر على السماعة نقرتين لسماع النطق .

#### **Elements of the Lecture**

- Short & Long Vowels with Diagrams
- Diphthongs,
- Triphthongs & Glides

# **Phonetics**

The Study of the way Humans make, Transmit, and Receive Sounds

<mark>-5-</mark>

# **Phonology**

the study of sound systems of languages

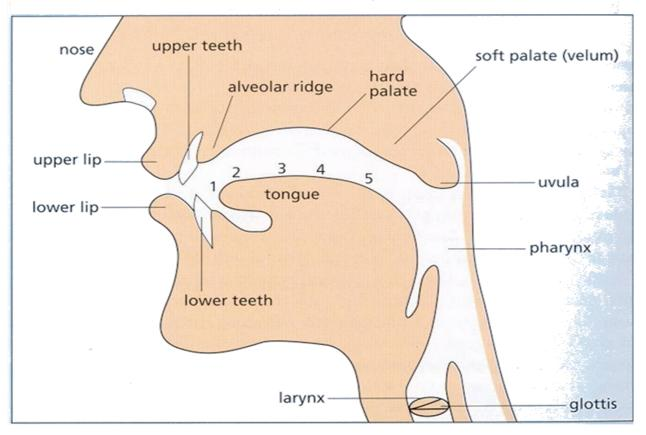
# Phoneme

A phonological segment that can be phonetically predicted by a rule -/b/ in *bit* and /p/ in *pit*.

# The Organs of Speech and Articulation

# THE ORGANS OF ARTICULATION

The diagram shows the anatomical location of the vocal organs involved in the description of English vowels and consonants. It is not a complete representation of all the vocal organs – the lungs, for example, are not shown.





- Languages are made up of vowels and consonants sounds
- English consists of 44 sounds (20 vowels and 24 consonants)

#### **Vowels**

- Most vowel sounds are modified by the shape of the lips. (rounded / spread / neutral)
- Sounds are made by vibrating the vocal cords (**voicing**).

#### Vowels can be

single sounds – monophthongs or pure vowels Double sounds - Diphthongs Triple sounds - Triphthongs

#### Pure vowels usually come in pairs consisting of long and short sounds



The tongue tip is raised slightly at the front towards the alveolar. In the longer sound the tongue is raised higher.

#### The most common sound in English – the Schwa



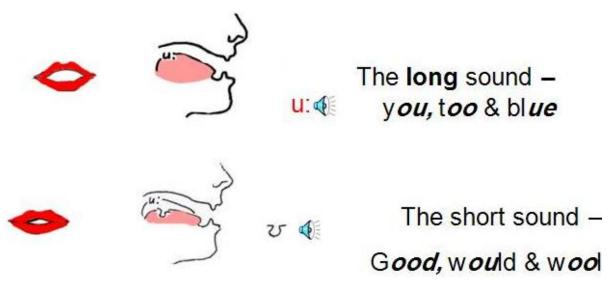
This sound is made by relaxing the mouth and keeping your lips in a **neutral** position and making a **short** sound. It is found in words like pap**er**, ov**er**, **a**bout, and common in weak verbs in spoken English.



This sound is the **long** form of the schwa sound. It is found in words like th*ir*teen and b*ir*d. The mouth is relaxed and lips are **neutral**.



The centre of the tongue is raised towards the soft plate, the lips are **neutral**.

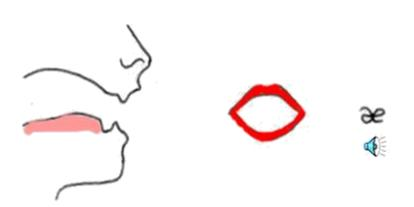


The lips are **rounded** and the centre and back of the tongue is raised towards the soft plate. For the **longer** sound the tongue is raised higher and the lips are **more rounded**.



Made with rounded lips and tongue slightly raised at the back The **long** sound– d*oor*, f*our* & m*ore* The **short** sound – h*o*t, cl*o*ck and wh*a*t.

Two of the vowels do not have long sounds



This sound is made with the mouth **spread** wide open. It is found in – c*a*t, m*a*n, *a*pple & r*a*n

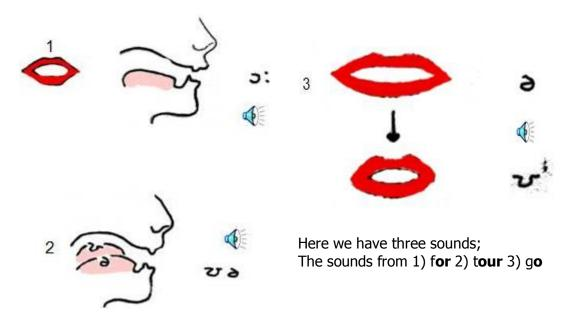


- The sound of 'e' is found in w*e*t, l*e*ft, wh*e*n & t*e*ll. Like the sound for 'a' it is a short sound that has no long version.
- The vowel sounds we have just reviewed make up the rest of the diphthongs etc. that come next.

أمسعد

# Diphthongs, Triphthongs & Glides

- **Diphthongs** are combinations of two sounds-English has 8 diphthongs
- Triphthongs are combinations of three sounds English has 1 triphthong (a diphthong + a schwa sound)
   Glides are sounds made when the tongue moves from one position to another.



Two of these sounds are diphthongs, combinations of vowels.

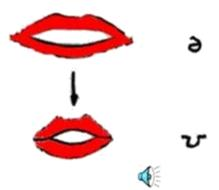
Diphthongs are made by sliding the tongue for one position to another - this is know as a glide.



This diphthong is found in – h*ay,* d*a*te, scr*a*pe & v*ei*n.

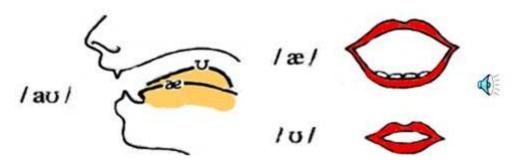
1 பி பி பி





Here two more pure vowels are combined to make a sound. This sound is like saying the letter 'O'. It begins with a *er* (schwa) and moves towards the '*oo*' sound found in good.

# To make $/ a \upsilon / a d d a short / \upsilon / after the long / æ / sound.$



Words like *cow, down, ground* and *town* all contain this sound. (The *a:* is also used to make this diphthong)

Diphthongs are combinations of pure vowels.

a:+I=' <u>al</u> , .t <i>ie</i> , b <i>uy,</i> h <i>eigh</i> t & n <i>igh</i> t	
<b>e + I = '<u>el</u>, w<i>ay,</i> p<i>ai</i>d &amp; g<i>a</i>te</b>	
0: +   = ' <u>Cl</u> '-b <i>oy,</i> c <i>oi</i> n & c <i>oy</i>	
e + ə = e ə - wh <i>ere,</i> h <i>air</i> & c <i>are</i>	
+ Ə	

Review all 8 sounds and try the exercises on the worksheets

Notes:\_\_\_\_\_



#### The Meaning of Phonetic Transcription

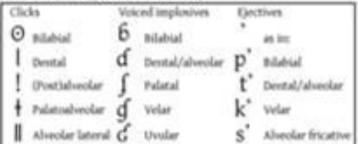
Phonetic transcription (or phonetic notation) is the visual representation of speech sounds (or phones). The most common type of phonetic transcription uses a phonetic alphabet, e.g., the International Phonetic Alphabet.

	Bild		Labiodent	i De	ntal	Alveolar	Postalwolar	Retroffex		Palatal		Velar		Uvular		Phary	regent	Glottal		
Piostee	р		t d					d c j		kg		q g N				?				
Nasal		m	ո այ ո ղ յ		n				ր դ											
Trill		в г	r									R								
tap or Flap			1				r													
Fricative	ф	β	fv	θ	ð	s z	53	ş	z,	ç	j	x	¥	х	R	ħ	2	h	ĥ	
Lateral fricative					1 k															
Approximant			υ		L				ł	1	j	щ								
Lateral approximant					1				1		λ		L					1		

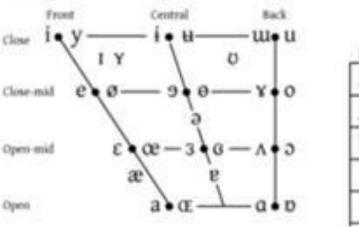
THE INTERNATIONAL PHONETIC ALPHABET (revised to 1993)

where symbols appear in pairs, the one to the right represents a voiced consonant. Shaded areas denote articulations judged impossible.

#### CONSONANTS (NON-PULMONIC)



**VOWELS** 



4

#### There are two "golden rules" for transcription:

#### 1- Think of the pronunciation, not the spelling. Instead of letting

yourself be mesmerized by the written form of the word, look away, or close your eyes, and ask yourself how you actually pronounce it. Among a thousand other pitfalls, this will help you to avoid inserting an [I] into your transcription of salmon, it will ensure that you transcribe the s of his with [Z] not with [S], or the *f* of of with [V] not with [f], and it will prevent you from including the silent b of doubt in your transcription.

#### 2- Use one symbol for each identifiable sound.

- In many cases, the orthography (i.e. the spelling system) uses more than one letter in cases where a single symbol is required in a transcription:
   ps, sh, ch, tch are cases in point.
- And a transcription, though it may be shorter, can convey more precise information than the orthographic form (the spelling): th corresponds to either [T] or [D]) and the notorious -ough to [Af], [u ], [ə], [au], [əu] or [pf] (enough, through, borough, bough, although, cough).

#### **Broad and Narrow**

#### - Broad transcriptions

- Represent only contrastive sounds (phonemes)
- Enclosed in slashes: / /
- Generally use only alphabetic symbols

#### - Narrow transcriptions

- Represent phones
- Capture as much phonetic detail as possible
- Enclosed in brackets: [ ]
- Can require use of diacritics

#### **Broad and Narrow Phonetic transcription**

**Broad** phonetic transcription: captures the basic sounds; What the speaker *intended* to say; roughly eqivalent to a phonemic transcription.

**Narrow** phonetic transcription: captures the precise pronunciation; what the speaker actually said; makes use of the full resources of the IPA. Notational convention:

Slashes / / for phonemic transcription

Square brackets [ ] for phonetic transcripton.

பியி

# <u>ל אסר 4</u>

#### English Phonemes

#### Familiar IPA symbols, same sound:

1.	[p] ' <b>p</b> ot'	7. [r] <b>'r</b> ot'	12. [m] ' <b>m</b> a'
2.	[b] ' <b>b</b> ought'	8. [f] <b>'f</b> ought'	13. [n] ' <b>n</b> ot'
3.	[t] ' <b>t</b> ot'	9. [v] ' <b>v</b> ote'	14. [l] 'lot'
4.	[d] <b>'d</b> ot'	10. [s] ' <b>s</b> ot'	15. [w] ' <b>w</b> alk'
5.	[k] <b>'k</b> iť	11. [z] <b>'z</b> it'	16. [h] <b>'h</b> ot'

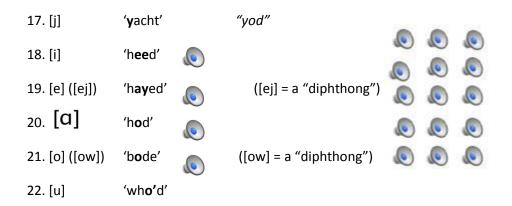
6. [g] **'g**ot'

#### Sound/symbol correspondence

en <u>ough</u>	thr <u>ough</u> th	or <u>ough</u>	th <u>ough</u> t	b <u>ough</u>
[ʌ <b>f</b> ]	[u:]	[ə]	[ɔ:]	[ <b>a</b> ʊ]
<u>th</u> ink	<u>th</u> ose	<u>th</u> istle	e <u>th</u> e	ong
[ <del>0</del> ]	[ð]	[θ]	[€	]
<u>ch</u> urc	:h <u>ch</u> emis	stry	<u>Ch</u> eryl	
[t∫]	[k]		[ʃ]	

#### **English Phonemes**

#### Familiar IPA symbols, different sounds:



- **A diphthong** is a phoneme that combines two phones.

### Unfamiliar IPA symbols, for consonants:

í

"theta"	28. <b>[t∫]</b> ' <b>ch</b> op'
"edh"	29. <b>[d3]</b> ot'
"esh"	
"ezh"	
"engma"	
	"edh" "esh" "ezh"

Present			Past				Participle	
Am – is –are			Was -	were			been	
Beats	/bi:t	/	beat			/bi:t/	beaten	/ˈbi:tn/
Becomes	/b1 'kʌ	.m/	becarr	ne		/bɪˈkeɪm/	become	/b1 'kʌm/
Begin –s	/b1 'g	1 <b>n/</b>	began			/bɪˈɡæn/	begun	/bɪ 'gʌn/
Bend –s	/ben	d/	bent			/bent/	bent	/bent/
Bind –s	/bain	nd/	bound			/baund/	bound	/baund/
Bite-s	<b>/ba</b> 1	t/	bit			/b1t/	bitten	/ˈbɪtn/
Bleed — s	/bli:c	ł/	bled			/bled/	bled	/bled/
Blow-s	/blou	ı/	blew			/blu:/	blown	/bloun/
Breaks	/breı	k/	broke			/brouk/	broken	/'broukən/
Bring-s	/br I r	ע/	broug	ht		/brə:t/	brought	/brə:t/
Build –s	/bild	4/	built			/bɪlt/	built	/bɪlt/
burn-s	/bɜ:r	n/	burnt			/bɜ:rnt/	burnt	/bɜ:rnt/
Burn —s	/b3:r	n/	burne	d		/bɜ:rnd/	burned	/bɜ:rnd/
Buy –s	<b>/ba</b> 1	/	bough	t		/bə:t/	bought	/bə:t/
Catch-es	/kæt	ſ/	caugh	t		/kə:t/	caught	/kə:t/
choose –s	/t∫u:	z/	chose			/t∫ouz/	chosen	/ˈt∫ouzən/
Come –s	/kʌm	ı/	came			/keɪm/	come	/kʌm/
Cost –s	/kɒst	t/	cost			/kɒst/	cost	/kɒst/
Cut-s	/kʌt	/	cut			/kʌt/	cut	/kʌt/
Dig-s	/dīg		dug			/d∧g/	dug	/dʌg/
Do-es	/du:	/	did			/d1d/	done	/d∧n/
draw –s	/dro	:/	drew			/dru:/	drawn	/drə:n/
Dream –s		/dri	i <b>:m/</b>	dreame	ed	/dri:md/	dreamed	/dri:md/
Drink –s		/dr	t <b>ŋk/</b>	drank		/dræŋk/	drunk	/dr∧ŋk/
Drive –s		/dra	a1 <b>v/</b>	drove		/drouv/	driven	/'drɪvən/
Eat-s		/i	:t/	ate		/eɪt, et/	eaten	/ˈiːtn/
Fall –s		/fa	):I/	fell		/fel/	fallen	/ˈfɔ:lən/
Feed –s		/fi	:d/	fed		/fed/	fed	/fed/
Feel –s		/fi	i: <b>!/</b>	felt		/felt/	felt	/felt/

**מ שבר 4** 

									4 <u>nom o</u>
Fight -s		/fa	1 <b>t/</b>	fought		/fɔ:t/	r	fought	/fɔ:t/
Find –s		/fa1	nd/	found		/faond	1/	found	/faond/
Fly – flies		/flaɪ/		flew		/flu:/	0	flown	/floun/
Forget –s		/fər	'get/	forgot		/fər 'gɒ	t/	forgotten	/fərˈgɒtn/
Forgive –s		/fər	'gıv/	forgave		/fər 'ge	[ <b>v/</b>	forgiven	/fər 'gıvən/
Freeze –s		/fr	i:z/	froze		/frouz	1	frozen	/ˈfrouzən/
Get-s				got		/got/	2):	got	/gpt/
Get-s				got		/got/	:6	gotten	/ˈɡɒtn/
Give –s		/g	t <b>v/</b>	gave		/geiv	-	given	/ˈgɪvən/
Go -goes		/go	ou/	went		/went	1	gone	/gɒn/
Grow –s			ou/	grew		/gru:/	1	grown	/groun/
Hang-s		/ha	eŋ/	hung		/hʌŋ/	(	hung	/h∧ŋ/
Have – has		/ha	ev/	had		/hæd,	/	had	/hæd/
Hear-s		<b>/h</b> 1	ər/	heard		/hɜ:rd	1	heard	/hɜ:rd/
Hide –s		/ha	1 <b>d/</b>	hid		/hɪd/	'	hidden	/ˈhɪdn/
Hurt –s		/hɜ	:rt/	hurt		/hɜ:rt	/	hurt	/hɜ:rt/
Keep – sa	/ki	:p/	kept		1	/kept/	ke	pt	/kept/
Know –s	/nc	ou/	knev	v		/nu:/	kn	own	/noun/
Lay –s	/le	e1/	laid			/leɪd/	lai	d	/leɪd/
Lead –s	/li:	:d/	led			/led/	lec	1	/led/
Learn –s	/lɜ:	:rn/	learr	nt	1	lɜ:rnt/	lea	arnt	/lɜ:rnt/
Learn	/la:	:rn/	learr	ned	0.00 0X 10.00		learned		/lɜ:rnd/
Leave –s	/li	:v/	left			2 0.0 0.0 0.0 0.0 0.0 0.0 0.0 0.0 0.0 0.		t	/left/
Lend –s	0	nd/	lent			/lent/ le		nt	/lent/
Lie –s	35	11/	lay		100	/leɪ/ la			/lein/
Lose –s	10210	I:z/	lost				los		/lɒst/
Make –s		•1k/	mad	e				ade	/meid/
Mean –s	100	i:n/	mea			ment/	-	eant	/ment/
Meet-s		i:t/	met			/met/		eta	/met/
Pay –pays	10.48	e1/	paid			peid/	pa		/peid/
Read –s		:d/	read			/red/	rea		/red/
Ride –s		.u/ 1 <b>d/</b>	rode			/roud/		den	/'rɪdn/
Ring-s		iŋ/	rang			/ræŋ/	ru		/rʌŋ/
Rise –s	/ra	1 <b>z/</b>	rose			/rouz/	ris	en	/ˈrɪzən/
Run –s			ran			/ræn/	ru	n	/rʌn/
			1						40



Teach –es	/ti:t∫/	taught	/tɔ:t/	taught	/tə:t/
Tear-s	/teər/	tore	/tər/	torn	/tərn/
Tell –s	/tel/	told	/tould/	told	/tould/
Think-s	/θ1 <b>ŋk/</b>	thought	/θɔ:t/	thought	/ <del>0</del> ɔ:t/
Throw-s	/θrou/	threw	/θru:/	thrown	/θroun/
Understan d –s	/∧ndər 'stænd/	understoo d	/∧ndər 'stod/	understoo d	/ʌndər 'stod/
Wake –s	/weik/	woke	/wouk/	woken	/'woukən/
Wear-s	/weər/	wore	/wər/	worn	/wərn/
Win–s	/w1n/	won	/wʌn/	won	/wʌn/
Write	/rait/	wrote	/rout/	written	/ˈrɪtn/

#### Transcription – the art of reducing speech to writing

Remember: a word in isolation may be spoken differently to a word in connected speech to = [tu:] give it to him = [g\_Iv\_It tə Im]

#### Notes \_\_\_\_

#### <mark>-7-</mark> Syllable Structure in English Lets study it...

#### What Does Syllabification of a Word Mean?

- Words can be cut up into units called syllables.
- Humans seem to need syllables as a way of segmenting the stream of speech and giving it a rhythm of strong and weak beats, as we hear in Music.
- Syllables exist only to make speech easier for the brain to process.
- A word contains at least one syllable.

#### Most speakers of English ...

- ...have no trouble dividing a word up into its component syllables. Sometimes how a
  particular word is divided might vary from one individual to another, but a division is always
  easy and always possible. Here are some words divided into their component syllables (a
  period is used to mark the end of a syllable):
- tomato = to.ma.to window = win.dow
- (some people might put some of the periods in different places in this word).

#### **Syllables and their parts**

- The parts are **onset** and **rhyme**; within the rhyme we find the **nucleus** and **coda**.
- Not all syllables have all parts; the smallest possible syllable contains a nucleus only.
- A syllable may or may not have an onset and a coda.

#### Onset (O)

- **Onset**: the beginning sounds of the syllable; the ones preceding the nucleus. These are always consonants in English. The nucleus is a vowel in most cases, although the consonants [r], [I],[m], [n], and the velar nasal (the 'ng' sound) can also be the nucleus of a syllable.
- In the following words, the onset is in bold; the rest underlined.
   read flop strap

If a word contains more than one syllable, each syllable will have the usual syllable parts:

win.dow to.ma.to pre.pos.te.rous fun.da.men.tal 

#### <u>Rhyme (R)</u>

**Rhyme** (or **rime**): the rest of the syllable, after the onset (the underlined portions of the words above). The rhyme can also be divided up:

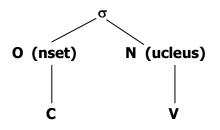
**Rhyme = nucleus + coda** 

#### Nucleus (N)

- Nucleus is the core or essential part of a syllable. A nucleus must be present in order for a syllable to be present.
- In English and most other languages, most syllable nuclei are vowels.
- The English liquids [r I] and the nasals [m n] can be the nuclei of syllables under certain conditions. [r] can be a nucleus as easily as a vowel, in any position: the words 'bird', have [r] as the nucleus; in other words, there is no vowel in the pronunciation of these syllables, even though they have one in the spelling. [brd]
- [I] and the nasals [mn] become syllable nuclei when they follow an alveolar consonant in the last syllable of a word. This happens in the relaxed or casual rather than very formal articulation of the word. Compare casual vs. formal pronunciations of 'button', 'bottle', 'bottom'.

#### The Core Syllable

The core syllable is made up of a Nucleus preceded by an Onset:



- Some languages only have CV syllables.
- More commonly, languages allow for syllables of greater complexity.
- The core syllable is, however, found in every language.
- he fact that CV syllables are cross-linguistically attested offers an interesting parallel with their invariable occurrence in early child language.

- 4 <u>no</u> mon
- Linguists often use tree diagrams to illustrate syllable structure. 'Flop', for example, would look like this (the word appears in IPA symbols, not English spelling). 's' = 'syllable'; 'O' = 'onset'; 'R' = 'rhyme'; 'N' = 'nucleus'; 'C' = 'coda'.
- The syllable node at the top of the tree branches into Onset and Rhyme; the Onset node branches because it contains two consonants, [f] and [I]. The Rhyme node branches because this syllable has both a nucleus and a coda.

σ Ο R /\ /\ | | NC | | | | [f | a p]

#### Steps to determine the diagram:

- a. Determine the nucleus (N)
- b. Add Rhyme (R) on the ordinate of the nucleus
- c. Determine the onset (O) and the coda (C).

The syllable structure analysis of the words 'read', 'flop', 'strap' and 'window' are as follows (IPA symbols are used to show the sounds in the word/syllable):

```
read = one syllable
Onset = [ r ]
Rhyme = [ id ] (within the rhyme:)
    Nucleus = [ i ]
    Coda = [ d ]
flop = one syllable
Onset = [ f l ]
Rhyme = [ a p ]
    Nucleus = [ a ]
    Coda = [ p ]
```

```
First syllable: [wIn]
Onset = [w]
Rhyme = [In]
Nucleus = [I]
Coda = [n]
Second syllable: [do]
Onset = [d]
Rhyme = [o]
Nucleus = [o]
(This syllable has no coda)
```

window = 2 syllables

#### $\leftarrow$ Notice $\rightarrow$

- A.If a syllable has the coda, it is called as **closed syllable** Example : cap, sit, man
- b. If a syllable doesn't have the coda it is called as **open syllable**. Example : he, she, me



#### Liquids and nasals as syllable nuclei

- The English liquids [r l] and the nasals [m n] can be the nuclei of syllables under certain conditions. [r] can be a nucleus as easily as a vowel, in any position: the words 'bird', 'word', 'her', 'fur', the first syllable of 'perceive' and 'surname' and the final syllables of 'mother', 'actor' (in casual pronunciation) all have [r] as the nucleus; in other words, there is no vowel in the pronunciation of these syllables, even though they have one in the spelling.
- [I] and the nasals [mn] become syllable nuclei when they follow an alveolar consonant in the last syllable of a word. This happens in the relaxed or casual rather than very formal articulation of the word. Compare casual vs. formal pronunciations of 'button', 'bottle', 'bottom'.
- When one of these sounds is a syllable nucleus, this is shown in transcription by putting a very short vertical line under the IPA symbol
   [r | m n].

#### Summary of the elements of a phonological system...

The phonological system of a language includes various **<u>units</u>** plus **<u>patterns</u>** which are used to combine the units into larger units. The units of a phonological system are:

#### 1. features:

aspects or characteristics of a speech sound that arise from the way the sound is articulated or the way it sounds to the ear. 'Voicing' is a feature that varies according to whether or not the vocal cords vibrate during the articulation of a sound; the sound [s] is voiceless, but the sound [z] is voiced, for example. Other features include 'manner', or what sort of gesture or position is used to make a consonant sound (a 'stop' involves blocking the airstream completely for a fraction of a second, as for [p], while a 'fricative' involves creating a narrow opening through which air escapes, as for [f]. There are also **suprasegmental features**, which are 'overlaid' on syllables or words. One such feature is **stress**, known outside linguistics as 'where the accent is in a word'. In 'potato', the stress falls on the second syllable; in 'promise' on the first.

#### 

#### 2. segments:

a segment is a speech sound such as [m] or [i]. Speech sounds are made by putting several features together. [m], for example, is created by vibrating the vocal cords (feature: voiced), closing the mouth at the lips (feature: bilabial), and lowering the soft palate so that air can escape through the nose (feature: nasal). These three gestures occur simultaneously. The result is a <u>voiced bilabial nasal</u>, [m]. Thus, segments are units that are built up from features; features are the building blocks for segments.

#### 

#### 3. syllables:

a syllable is a **rhythmic** unit of speech. Syllables exist to make the speech stream easier for the human mind to process. A syllable comprises one or more segments; segments are the building blocks for syllables. Details on the syllable are found below.

#### 4. words:

words are made of syllables.

#### 1. phonotactics,

also known as **sequence constraints**. These are restrictions on the number and type of segments that can combine to form syllables and words; they vary greatly from one language to another. In English, for example, a word may begin with up to three consonants, but no more than three. If a word does begin with three consonants, the first will always be [s], the second must be chosen from among the voiceless stops [p t k] and the third from among the liquids [l r] or glides [w y]. Thus we get words such as 'squeeze' [s k w i z] in English, but not words such as [p s t a p].

#### 2. phonological processes,

including **coarticulation processes**, are modifications of the feature structure of a sound that occur for one of two reasons: to make sounds that are near each other more alike, thus make articulation easier (assimilation), or to make sounds more different from each other (for instance, aspiration makes voiceless stops such as [ p ] and [ k ] more different from voiced ones such as [ b ] and [ g ].

#### Draw, the syllable structure of the following words:

apron basic began begin depend even hotel **U III O** 



#### Exercise: Analyzing the syllable structure of English words

Using the models on the 'Syllable structure in English' page for the words 'read', 'flop', and 'window', analyze the following words into their syllable structure. (See Slide 14)

(1) Write the word with periods between the syllables; use IPA symbols - Ex. 'baby' = [ be.bi ]

(2) List and identify the parts of each syllable

#### Ex. : 'boondocks' = [ bun.daks ]

- First syllable:

   [ bun ]
   Onset [ b ]
   Rhyme [ un ]
   Nucleus [ u ]
   Coda [ n ]
- Second syllable:
  - [ daks ] Onset [ d ] Rhyme [ aks ] Nucleus [ a ] Coda [ ks ]

Remember that diphthongs count as single vowel segments.

#### Here are your words:

- 1. playdough
  - 2. thanks.
  - 3. nondescript (take your time!)
- 4. toys
- 5. straw

Notes \_\_\_\_



#### -8-Syllables Practice

- Syllables
- What are syllables?

#### **Syllables and their parts**

- The parts are **onset** and **rhyme**; within the rhyme we find the **nucleus** and **coda**.
- Not all syllables have all parts; the smallest possible syllable contains a nucleus only.
  - A syllable may or may not have an onset and a coda.

#### Onset (O)

**Onset:** the beginning sounds of the syllable; the ones preceding the nucleus. These are always consonants in English. The nucleus is a vowel in most cases, although the consonants [r], [I], [m], [n], and the velar nasal (the 'ng' sound) can also be the nucleus of a syllable.

In the following words, the onset is in bold; the rest underlined.

r<u>ead</u>

fl<u>op</u>

str<u>ap</u>

#### If a word contains more than one syllable, each syllable will have the usual syllable parts:

w<u>in.dow</u> to.ma.to pre.pos.te.rous fun.da.men.tal

#### Rhyme (R)

**Rhyme** (or **rime**): the rest of the syllable, after the onset (the underlined portions of the words above). The rhyme can also be divided up: **Rhyme = nucleus + coda** 



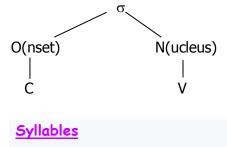
#### Nucleus (N)

- Nucleus is the core or essential part of a syllable. A nucleus must be present in order for a syllable to be present.
- In English and most other languages, most syllable nuclei are **vowels**.
- The English liquids [r l] and the nasals [m n] can be the nuclei of syllables under certain conditions. [r] can be a nucleus as easily as a vowel, in any position: the words 'bird', have [r] as the nucleus; in other words, there is no vowel in the pronunciation of these syllables, even though they have one in the spelling.
   [brd]

[ I ] and the nasals [ m n ] become syllable nuclei when they follow an alveolar consonant in the last syllable of a word. This happens in the relaxed or casual rather than very formal articulation of the word. Compare casual vs. formal pronunciations of 'button', 'bottle', 'bottom'.

#### The Core Syllable

The core syllable is made up of a Nucleus preceded by an Onset:





How many syllables does this word have?

#### **Syllables**

Jumping

How many syllables does this word have?

#### **Syllables**

Jumping

How many syllables does this word have?

**Syllables** 

Help

How many syllables does this word have?

**Syllables** 



How many syllables does this word have?

**Syllables** 

Hello

How many syllables does this word have?

**Syllables** 



How many syllables does this word have?

**Syllables** 

pencil

How many syllables does this word have?

**Syllables** 



How many syllables does this word have?

**Syllables** 



How many syllables does this word have?

**Syllables** 

table

How many syllables does this word have?

**Syllables** 



How many syllables does this word have?

**Syllables** 

happy

How many syllables does this word have?

أمسعد



**Syllables** 

school

How many syllables does this word have?

**Syllables** 

Liverpool

How many syllables does this word have?

**Syllables** 

Liverpool

How many syllables does this word have?

**Syllables** 

carefully

How many syllables does this word have?

**Syllables** 

carefully

How many syllables does this word have?

#### **Syllables**

mummy

How many syllables does this word have?

**Syllables** 



How many syllables does this word have?

**Syllables** 

**Mummy** 

How many syllables does this word have?

**Syllables** 

computer

How many syllables does this word have?



## <u>Syllables</u>

computer

How many syllables does this word have?

Notes:\_\_\_\_\_

<mark>-9-</mark>

#### **Elements of the Class**

- Strong and Weak Syllables
- Ths Shwa
- Close front and close back vowels.
- The Nature of Stress
- Word stress rule
- Sentence stress in English

#### **Syllable structure**

The general structure of a syllable consists of the following segments: <u>Onset</u> (obligatory in some languages, optional or even restricted in others) <u>Rime</u>

Nucleus (obligatory in all languages)

<u>Coda</u> (optional in some languages, highly restricted or prohibited in others) tree representation of a CVC syllable.

#### Strong and weak syllables

A close observation of English phonology **will reveal that many syllables are weak**; this is true of many other languages ,but their constant occurrence and their importance makes it imperative to study them closely.

So it is necessary to study how these weak syllables are pronounced and where they occur in English..

#### What does "stress" mean?

**stress** is the relative emphasis that may be given to certain <u>syllables</u> in a word, or to certain words in a phrase or sentence.

The term is also used for similar patterns of phonetic prominence inside syllables. The word **accent** is sometimes also used with this sense.

#### What do we mean by :strong: and :weak:?

In the present context, we are using these terms to refer to phonetic characteristics of syllables. We could describe them partly in terms of stress (by saying, for example, that strong syllables are stressed and weak syllables unstressed),but until we describe what " stress" means such a description would be very useful.

#### <u>Rule</u>

The more important thing to note at present is that any strong syllable will have as its centre one of the vowel phonemes(or possibly a triphthong )but not Shwa.



#### <u>Rule</u>

While comparing the weak syllables containing vowels with strong syllables, it is observed that vowel in a weak syllable tends to be shorter, of lower intensity and different in quality.

For example, in the other word " father /f a: a the second syllable , which is weak is shorter than the first, is less loud and has a vowel that cannot occur in strong vowels.In a word like " bottle" /bptl/ the weak second syllable contains no vowel at all, but consists entirely of the consonant.We call this a syllabic consonant.

#### <u>The vowel ( " shwa" ) ə</u>

The most frequently occuring vowel in English language is shwa  $\exists$ , which is always associated with weak syllables. In quality it is mid( that is, half-way between close and open) and central ( that is, half way between front and back). It is generally described <u>as lax</u>, that is, not articulated with much force and energy.

#### <u>Rule</u>

Most of the weak syllables in English have shwa but it does not mean that all weak syllables have shwa . Learners of English will have to know about the proper placement of the shwa.

#### Here are some examples in which spellings act as guide to predict the weak syllable.

Spelt with " a '; strong pronuciation would be æ attend / ətend / character /kærəktə/ barracks / bærəks /
Adjectival endings spelt " ate" ; strong pronunciation would be eI intimate / IntImət / accurate/ækjərət / desolate/desələt/

#### **Close front and close back vowels**

Two other vowels are commonly found in weak syllables, one close front ( in the general area of i: and i) and the other close back rounded ( in the general region of u: and  $\sigma$ ). In strong syllables it is easy to distinguish i: from \_,u: from  $\sigma$ , but in weak syllables the difference is not so clear.For example, although it is easy enough to decide which vowel one hears in " beat " or " bit", it is much less easy to decide which vowel one hears in the second syllable of words such as, " easy" or " busy".



#### What is the weak form?

English is a stress-timed language, which means that stressed syllables are equal in timing. In order to fit our words into this pattern, we tend to "squash" or compress other syllables or words occurring between stresses, in order to keep up with the more or less regular rhythm. Therefore, compressing or "weakening" some sounds is necessary to keep the rhythm of English.

## - Here is an example to show how strong and weak forms of a single word (*that*) can change the entire meaning of a sentence:

- John thinks that man is evil. /ð ə t/
   This version of the sentence, with the weak (unstressed) form of *that*, means "John thinks all humans are evil." ə
- John thinks that man is evil. / æt/ This version of the sentence, with the strong (stressed) form of *that*, means "John thinks a specific (male) individual is evil."
- As indicated by this example, if a speaker unknowingly uses the strong form instead of the weak form, misunderstandings can occur.

#### There are two good reasons why weak and strong syllables ought to be learnt

First, teaching weak forms can help students improve their production of spoken English. Because of the influence of their first language, foreign students tend to pronounce every word very clearly. As a result, their speech always sounds foreign, sometimes unintelligible, because enunciating each word in a sentence can disrupt the natural rhythm of spoken English. Second, not knowing the weak form may inhibit students' comprehension of the English spoken by fluent speakers. Therefore, acquiring weak forms is important not only for students' production of spoken English but also for their listening comprehension.



#### The nature of stress

- All stressed syllables (or strong syllables) are more prominent than unstressed syllables (or weak syllables). Four different factors are important:
- 1. Stressed ayllables are **louder** than unstressed syllables; (loudness)
- 2. The **length** of syllables; If one syllable is longer than the others there is quite a strong tendency to hear it as stressed;
- 3. The **pitch** of the syllable: pitch in speech is realted to the frequency of vibration of the vocal cords and to the musical notion of low and high pitched notes;
- 4. A syllable will tend to be more prominent if it contains a vowel that is different in **quality** from neighbouring vowels (i.e look at vowels against vowels encountered in weak syllables)

#### How do you say *teacher*?

Longer	teeee	eeeeeee c	cher
Higher	tea		
		cher	
Louder	TEA o	cher	
All three combined	TEEE	EEEEEEE	
			cher

#### **Word Stress Rule**

Word	l type	Where is the stress?	Examples
Two syllables	Nouns	on the first syllable	center object flower
	Verbs	on the last syllable	release admit arrange
Compound	Nouns (N + N) (Adj. + N)	on the first part	desktop pencil case bookshelf greenhouse
	Adjectives (Adj. + P.P.)	on the last part (the verb part)	well-meant hard-headed old-fashioned
	Verbs (prep. + verb)		understand overlook outperform



Word type Phrasal Verbs		Where is the stress?	Examples
		on the particle	turn off buckle up hand out
-ic		4h	economic Geometric electrical
Word with added ending -p	-tion, -cian, -sion	the syllable before the ending	Tech <mark>ni</mark> cian graduation co <mark>he</mark> sion
	-phy, -gy, -try, -cy, -fy, - al	the third from the last culleble	Photography biology geometry
	-meter	the third from the last syllable —	Parameter Thermometer barometer

## Word Stress Rules

Rule	Applied to	Examples		
stress on the 1" syllable	most 2-syllable nouns	NOTEbook, LAMPshade, PRESent, REbel		
	most 2-syllable adjectives	HAPpy, HANDsome, GRACEful		
stress on the last/2 <sup>nd</sup> syllable most 2-syllable verbs		preSENT, reBEL, seLECT inVITE		
stress on penultimate syllable (the syllable which is 2 <sup>od</sup> to the last)	words ending in -ic	DemoGRAPHic, PSYCHic, bioLOGic		
stress on penultimate syllable (the syllable which is 2 <sup>nd</sup> to the last)	words ending in -sion and -tion	teleVIsion, revoLUtion, inVENtion, preCIsion		
stress on ante-penultimate syllable (the syllable which is third from end)	words ending in -cy, -ty, -phy and -gy	biOgraphy, aBllity, Allergy		
stress on ante-penultimate syllable (the syllable which is third from end)	words ending in -al	psychoLOgical, mythoLOgica		
stress on the 1" part	compound nouns	WHITEboard, STAIRway		
stress on the 2 <sup>nd</sup> part	compound adjectives	red-HAIRED, high-HEELED		
stress on the 2 <sup>nd</sup> part compound verbs		overFLOW		



#### **Sentence Stress in English**

- Sentence stress is the music of spoken English. Like word stress, sentence stress can help you to understand spoken English, especially when spoken fast.
- Sentence stress is what gives English its rhythm or "beat". You remember that word stress is accent on one syllable within a word. Sentence stress is accent on certain words within a sentence.

#### Most sentences have two types of word:

#### content words

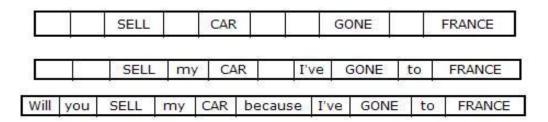
structure words

**Content words** are the key words of a sentence. They are the important words that carry the meaning or sense.

**Structure words** are not very important words. They are small, simple words that make the sentence correct grammatically.

If you remove the structure words from a sentence, you will probably still understand the sentence.

#### Imagine that you receive this telegram message:



	2		1		3			1	
will	you	SELL	my	CAR	because	I've	GONE	to	FRANCE

#### **Rules for Sentence Stress in English**

#### The basic rules of sentence stress are:

- 1. content words are stressed
- 2. structure words are unstressed
- 3. the time between stressed words is always the same

#### **Content words - stressed**

Words carrying the meaning	Example		
main verbs	SELL, GIVE, EMPLOY		
nouns	CAR, MUSIC, MARY		
adjectives	RED, BIG, INTERESTING		
adverbs	QUICKLY, LOUDLY, NEVER		
negative auxiliaries	DON'T, AREN'T, CAN'T		

#### Structure words – unstressed

Words for correct grammar	Example	
pronouns	he, we, they	
prepositions	on, at, into	
articles	a, an, the	
conjunctions	and, but, because	
auxiliary verbs	do, be, have, can, must	

#### Notes:\_\_



أم سعد 4



#### **Stress**

Stress (within a word)

The nature of stress Levels of stress Placement of stress within a word

- suffixes
- prefixes
- compound words
- variable stress
- word-class pairs

#### The nature of stress

**Stress** – a sound or syllable which is stressed is one upon which there is expended in the articulation relatively great breath effort and muscular energy: in voiced sounds, <u>greater</u> <u>amplitude of vibration of the vocal folds</u>, together with the reinforcing resonation of the supraglottal cavities, results in the physical terms in <u>relatively great intensity of the sound or</u> <u>syllable</u>, such intensity being perceived by the listener as greater loudness associated with the sound or syllable.

#### The nature of stress

#### Production

- generally defined as the speaker using more <u>muscular energy</u> than is used for the unstressed syllables.
- the muscles used to expel air is more active, producing higher superglottal pressure.
   <u>Prominence</u> stressed syllable are recognised because they are more prominent than the unstressed syllable.

#### What makes a syllable prominent?

There are certain factors that make a syllable more prominent and these factors often co exist to give considerable perceptual effect.

- stressed syllables are often louder.
- stressed syllables are made more prominent by its **length**.
- -
- the **pitch** of the stressed syllable is noticeably different from the other syllables. (movement of pitch e.g. rising or falling)
- contains a vowel which is of different quality from the other vowels. (refer to "WEAK FORMS" in Roach pg 112)



#### **Levels of stress**

Many levels of stress depending on the length of the word. (not just confined to two or three levels)

- the word `around' on the second syllable the pitch of the voice does not remain level but falls from a higher to a lower pitch (trans 1)
- the prominence from this pitch transition is called **primary stress (Roach) primary** accentuation (Gimson)
- secondary stress weaker than primary stress but stronger than than an unstressed syllable.
   'examination', 'photographic',

#### **Placement of stress**

How can we know the correct syllable to stress? Example 'camera, ca'mera or came'ra?

 the word is morphologically complex or simple? I.e does it have one or more affixes or is it a compound word?
 What part of speech? Noun? Verb?

The total number of syllables Phonological structure of the syllables.

#### Word stress/accentual patterns

#### 2 syllables -

if **verbs** – basic rule, <u>the second syllable is accented.</u> Examples: in/vent, re'form.

If the <u>final syllable is weak then the first syllable is accented</u> Examples: 'open, 'enter Adjectives – 'lovely, 'yellow

**Nouns** – if the <u>second syllable</u> contains a <u>short vowel</u>, then the <u>stress will go to the first</u> <u>syllable</u>. If not, it will fall on the second syllable Examples: 'husband, 'placard, 'window, 'money, bal'loon, Chi'nese, can'teen



#### Word stress patterns

#### **3 syllables**

**Verbs** – is the final syllable is strong then it will be stressed Examples : under'stand, enter'tain

If the **last** syllable is weak, stress will be on the preceding syllable if it is strong. Examples: en'counter, de'termine

If **both the second** and third syllable are weak, the the stress will go to the first syllable. Examples: 'parody

#### Word stress pattern

#### **3 syllables**

**Nouns** – if the final syllable is weak or ends with {}, then it is unstressed. If the syllable preceding this is strong, the the stress will go to the middle syllable. Examples: re'lation, po'tato, e'leven, sy'nopsis

Is the second and third syllable are both weak, the the stress will go to the first syllable.

Examples: 'yesterday, 'innocence, 'bachelor, 'wanderer To think: last syllables which are prominent, do they take a the secondary stress? (Roach pg. 100)

#### Word stress patterns

#### Complex words

- words made from a basic word form (stem) + an affix
- compound words words composed of separable root morphemes. (football)

Affixes – prefixes (comes before the stem, example: impossible) and suffixes (comes after the stem, example: happiness)

#### **Suffixes**

Suffixes carrying primary stress – the primary stress is on the first syllable of the suffix. If the stem consists of more than one syllable then its first syllable will take a secondary stress

Ja'pan -> ,Japa'nese '-ee' -> ,refu'gee '-eer' -> ,mountai'neer '-ese' -> 'portu'guese' '-ette' -> ,ciga'rette '-esque' -> ,pictur'esque



#### **Suffixes**

Suffixes that do not affect stress placement

"-able" 'comfortable "-age" 'anchorage "-al" 'refusal, 'rebuttal "-en" 'widen "-ful" 'wonderful "-ing" 'amazing "-ish" 'devilish

For verbs with stems containing more than 1 syllable, the stress is always on the syllable immediately preceding "-ish" e.g. re'plenish

#### **Suffixes**

Suffixes that influence stress in the stem In these examples primary stress is on the last syllable of the stem.

"-eous" ,advan'tageous "-graphy" pho'tography "-ial" de'nial "-ic" cli'matic "-ion" per'fection "-ious" in'jurious "-ty" tran'quility "-ive" re'flexive

#### **Prefixes**

Effects on stress do not have comparative regularity, thus  $\sim$  safe to say governed by the same rules as those for words without prefixes.

#### **Compound words**

Stms with hyphen "air-raid", smts as one word "strawberry", smts as two words "desk lamps"

- Compounds with an adjectival first element and the –ed morpheme at the end Examples: Bad-'tempered, half-'timbered, heavy-'handed
- Compounds in which the first element is a number in some form also tend to have final stress
   Examples: three-'wheeler

second-'class



#### **Compound words**

- Compounds functioning as adverbs are usually final-stressed Examples: head-'first, North-'East, down-'stream
- Compounds functioning as verbs and have an adverbial first element take the final stress Examples: down-'grade, back-'pedal, ill-'treat

#### **Variable stress**

Stress patterns change Stress position may vary due to:

- the stress on other words occurring next to the word in question. Example: <u>stress on the</u> <u>final stress compound tends to move to a preceding syllable if the following word begins</u> <u>with a strongly stressed syllable.</u>
- Bad-'tempered -----> a 'bad-tempered 'teacher
- Not all speakers agree on the placement of the word. Example 'controversy vs. con'troversy

#### Word-class pairs

- Two syllable words identical in spelling, differ from each other in their word class. Most of them are prefix+stem
- Their stress placement is also different. I.e. stress should be on the second syllable for the verbs but on the first syllable for the nouns and adjectives.

Examples: 'permit (n) per'mit (v) 'present (n,adj) pre'sent (v) 'produce (n) pro'duce (v)

#### **Word Stress Rule**

Word	dtype	Where is the stress?	Examples
T	Nouns	on the first syllable	center object flower
Two syllables	Verbs	on the last syllable	re <mark>lease</mark> admit arrange
Compound	Nouns (N + N) (Adj. + N)	on the first part	desktop pencil case bookshelf greenhouse
	Adjectives (Adj. + P.P.)	on the last part (the	well-meant hard-headed old-fashioned
	Verbs (prep. + verb)	verb part)	understand overlook outperform



Word type		Where is the stress?	Examples
	Phrasal Verbs	on the particle	turn off buckle up hand out
	-ic	the sufficiency of the section	economic Geometric electrical
Word with added		the syllable before the ending	Technician graduation cohesion
endin g	-phy, -gy, -try, -cy, -fy, -al	عليه عليهما فيستعلمه المعل ساليات	Pho <mark>to</mark> graphy biology geometry
	-meter	the third from the last syllable	Parameter Thermometer barometer

## Word Stress Rules

Rule	Applied to	Examples	
stress on the 1" syllable	most 2-syllable nouns	NOTEbook, LAMPshade, PRESent, REbel	
	most 2-syllable adjectives	HAPpy, HANDsome, GRACEful	
stress on the last/2 <sup>ad</sup> syllable	most 2-syllable verbs	preSENT, reBEL, seLECT inVITE	
stress on penultimate syllable (the syllable which is 2 <sup>sd</sup> to the last)	words ending in -ic	DemoGRAPHic, PSYCHic, bioLOGic	
stress on penultimate syllable (the syllable which is 2 <sup>nd</sup> to the last)	words ending in -sion and -tion	teleVIsion, revoLUtion, inVENtion, preCIsion	
stress on ante-penultimate syllable (the syllable which is third from end)	words ending in -cy, -ty, -phy and -gy	biOgraphy, <mark>a</mark> Bllity, Allergy	
stress on ante-penultimate syllable (the syllable which is third from end)	words ending in -al	psychoLOgical, mythoLOgical	
stress on the 1" part	compound nouns	WHITEboard, STAIRway	
stress on the 2 <sup>al</sup> part	compound adjectives	red-HAIRED, high-HEELED	
stress on the 2 <sup>ed</sup> part	compound verbs	overFLOW	



#### Sentence Stress in English

- Sentence stress is the music of spoken English. Like word stress, sentence stress can help you to understand spoken English, especially when spoken fast.
- Sentence stress is what gives English its rhythm or "beat". You remember that word stress is accent on one syllable within a word. Sentence stress is accent on certain words within a sentence.

#### Most sentences have two types of word:

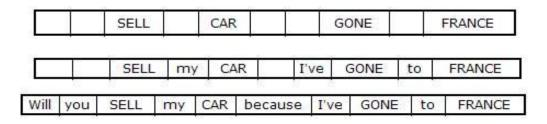
#### content words structure words

**Content words** are the key words of a sentence. They are the important words that carry the meaning or sense.

**Structure words** are not very important words. They are small, simple words that make the sentence correct grammatically.

If you remove the structure words from a sentence, you will probably still understand the sentence.

#### Imagine that you receive this telegram message:



	2		1		3			1	
Will	you	SELL	my	CAR	because	I've	GONE	to	FRANCE

#### **Rules for Sentence Stress in English**

The basic rules of sentence stress are:

- 1. content words are stressed
- 2. structure words are unstressed
- 3. the time between stressed words is always the same

#### **Content words - stressed**

Words carrying the meaning	Example	
main verbs	SELL, GIVE, EMPLOY	
nouns	CAR, MUSIC, MARY	
adjectives	RED, BIG, INTERESTING	
adverbs	QUICKLY, LOUDLY, NEVER	
negative auxiliaries	DON'T, AREN'T, CAN'T	

#### Structure words – unstressed

Words for correct grammar	Example	
pronouns	he, we, they	
prepositions	on, at, into	
articles	a, an, the	
conjunctions	and, but, because	
auxiliary verbs	do, be, have, can, must	

## Notes:\_\_\_\_



أم سعد 4



#### <mark>-11-</mark>

#### What is Word Stress?

- In English, we do not say each syllable with the same force or strength. In one word, we
  accentuate ONE syllable. We say one syllable very loudly (big, strong, important) and all
  the other syllables veryquietly.
- Let's take 3 words:

**photograph, photographer** and **photographic**. Do they sound the same when spoken? No. Because we accentuate (stress) ONE syllable in each word. And it is not always the same syllable. So the **shape** of each word is different.

	Total syllables	Stressed syllable
PHO TO GRAPH	3	# 1
Pho <u>to</u> graph er	4	# 2
PHO TO <u>GRAPH</u> IC	4	# 3

- This happens in ALL words with 2 or more syllables: TEACHer, JaPAN, CHINa, aBOVE, converSAtion, INteresting, imPORtant, deMAND, etCETera, etCETera, etCETera
- The syllables that are not stressed are weak or small or quiet. Native speakers of English listen for the STRESSED syllables, not the weak syllables. If you use word stress in your speech, you will instantly and automatically improve your pronunciation and your comprehension.
- Try to hear the stress in individual words each time you listen to English on the radio, or in films for example. Your first step is to HEAR and recognise it. After that, you can USE it!

#### Why is Word Stress Important?

- Word stress is not used in all languages. Some languages, Japanese or French for example, pronounce each syllable with eq-ual em-pha-sis.
- Other languages, English for example, use word stress.
- Word stress is not an optional extra that you can add to the English language if you want. It is part of the language! English speakers use word stress to communicate rapidly and accurately, even in difficult conditions. If, for example, you do not hear a word clearly, you can still understand the word because of the <u>position</u> of the stress.



#### **General Rules of Word Stress in English**

here are two very simple rules about word stress:

#### 1- One word has only one stress.

(One word cannot have two stresses. If you hear two stresses, you hear two words. Two stresses cannot be one word. It is true that there can be a "secondary" stress in some words. But a secondary stress is much smaller than the main [primary] stress, and is only used in long words.)

#### 2- We can only stress vowels, not consonants.

Here are some more, rather complicated, rules that can help you understand where to put the stress. But do not rely on them too much, because there are many exceptions. It is better to try to "feel" the music of the language and to add the stress naturally.

#### **<u>1</u>** Stress on first syllable

rule	example
Most 2-syllable nouns	PRESent, EXport, CHIna, TAble
Most 2-syllable adjectives	PRESent, SLENder, CLEVer, HAPpy

#### **<u>2</u>** Stress on last syllable

rule	example
Most 2-syllable verbs	to preSENT, to exPORT, to deCIDE, to beGIN

There are many two-syllable words in English whose meaning and class change with a change in stress. The word **present**, for example is a two-syllable word. If we stress the first syllable, it is a noun (gift) or an adjective (opposite of absent). But if we stress the second syllable, it becomes a verb (to offer). More examples: the words **export**, **import**, **contract** and **object** can all be nouns or verbs depending on whether the stress is on the first or second syllable.

#### <u>3 Stress on penultimate syllable (penultimate = second from end)</u>

rule	example
Words ending in -ic	GRAPHic, geoGRAPHic, geoLOGic
Words ending in -sion and -tion	teleVIsion, reveLAtion



#### English Tip

For a few words, native English speakers don't always "agree" on where to put the stress. For example,

some people say **teleVIsion** and

others say **TELevision**. Another example is:**CONtroversy** and **conTROversy**.

#### **<u>4</u>** Stress on ante-penultimate syllable (ante-penultimate = third from end)

rule	example
Words ending in -cy, -ty, -phy and -gy	deMOcracy, dependaBIlity, phoTOgraphy, geOLogy
Words ending in -al	CRItical, geoLOGical

#### **<u>5</u>** Compound words (words with two parts)

rule	example
For compound nouns, the	BLACKbird, GREENhouse
stress is on the first part	
For compound adjectives, the	bad-TEMpered, old-FASHioned
stress is on the second part	-
For compound verbs, the	to underSTAND, to overFLOW
stress is on the second part	

- 1- Can you pass me <u>a plastic</u> knife?
- 2- **Chi**na is the place where I was born.
- 3- Please turn off the **televi**sion before you go out.
- 4- I can't decide which book to borrow.
- 5- Do you understand this lesson?
- 6- 7Sparky is a very **hap**py puppy.

#### **Stress on Verbs**

2 syllables – if **verbs** – basic rule, the second syllable is accented.

Examples: in'vent, re'form. If the <u>final syllable is weak then the first syllable is accented</u>

Examples: 'open, 'enter Adjectives – 'lovely, 'yellow



#### Let's NOW Explain the Stress of Verbs Only.

#### Two Syllables-Verb

Verbs	on the last syllable	release admit arrange
	1	5

#### Verbs → 3 syllables

**Verbs** – is the final syllable is strong then it will be stressed Examples : under'stand, enter'tain

Verbs (prep. + verb)	on the last part (the verb part)	under <b>stand</b> overlook outper <b>form</b>
-------------------------	-------------------------------------	--

- If the last syllable is weak, stress will be on the preceding syllable if it is strong. **Examples:** en'counter, de'termine
- If both the second and third syllable are weak, the the stress will go to the first syllable.

**Examples**: 'parody

#### Phrasal Verbs versus Compound Nouns derived from phrasals

Phrasal verbs (a.k.a. two-word or two-part verbs) are generally made up of a verb and preposition. For many of these, correct word stress is especially important as they have compound noun counterparts. In the following examples, the words on the left are phrasal verbs. The words on the right are nouns.

In phrasal verbs, the preposition gets the word stress. If they have a noun counterpart, however, it gets the stress on the first part.

let down	letdown
shut out	shutout
print out	printout
turn off	turnoff
take over	takeover

2
<u>\4 лош оі</u>

Phrasal Verbs	on the particle	turn off buckle up
		hand out

#### Let's Discuss Noun Stress

Nouns	on the first syllable	center
		object
		flower

**Nouns** – if the <u>second syllable</u> contains a <u>short vowel</u>, then the <u>stress will go to the</u> <u>first syllable</u>. If not, it will fall on the second syllable

Examples: 'husband, 'placard, 'window, 'money, bal'loon, Chi'nese, can'teen

## 3 syllables

<u>Nouns –</u>

if the final syllable is weak or ends with {shwa}, then it is unstressed. If the syllable preceding this is strong, the the stress will go to the middle syllable. **Examples:** re'lation, po'tato, e'leven, sy'nopsis

If the second and third syllable are both weak, the the stress will go to the first syllable.

Examples: 'yesterday, 'innocence, 'bachelor, 'wanderer

#### **Compound Words**

Stms with hyphen "air-raid", smts as one word "strawberry", smts as two words "desk lamps"

Compounds with an adjectival first element and the –ed morpheme at the end **Examples:** Bad-'tempered, half-'timbered,

heavy-'handed

rule	example
For compound nouns, the	BLACKbird, GREENhouse
stress is on the first part	
For compound adjectives, the	bad-TEMpered, old-FASHioned
stress is on the second part	
For compound verbs, the	to underSTAND, to overFLOW
stress is on the second part	

#### **Compound Words**

Nouns (N + N) (Adj. + N)	on the first part	desktop , pencil case bookshelf , greenhouse
Adjectives (Adj. + P.P.)	on the last part (the verb part)	well-meant hard-headed old-fashioned



#### IV. Homographs

Homographs are words which are written the same way but which have different pronunciation. In English, there are many words which have the same spelling, but whose part of speech changes with the word stress. If you listen carefully, you will hear that the vowel sounds change depending on whether they are stressed or unstressed.

VERB	NOUN
record	record
progress	progress
present	present
permit	permit

Word stress patterns Complex words

- words made from a basic word form (stem) + an affix
- compound words words composed of separable root morphemes. (football)

Affixes – prefixes (comes before the stem, example: impossible) and suffixes (comes after the stem, **example**: happiness)

#### **Suffixes**

Suffixes carrying primary stress – the primary stress is on the first syllable of the suffix. If the stem consists of more than one syllable then its first syllable will take a secondary stress

Ja'pan -> ,Japa'nese '-ee' -> ,refu'gee '-eer' -> ,mountai'neer '-ese' -> 'portu'guese' '-ette' -> ,ciga'rette '-esque' -> ,pictur'esque

#### **Suffixes**

Suffixes that do not affect stress placement

"-able" 'comfortable "-age" 'anchorage "-al" 'refusal, 'rebuttal "-en" 'widen "-ful" 'wonderful "-ing" 'amazing "-ish" 'devilish

For verbs with stems containing more than 1 syllable, the stress is always on the syllable immediately preceding "-ish" e.g. re'plenish



#### **Suffixes**

Suffixes that influence stress in the stem In these examples primary stress is on the last syllable of the stem.

"-eous", advan'tageous
"-graphy" pho'tography
"-ial" de'nial
"-ic" cli'matic
"-ion" per'fection
"-ious" in'jurious
"-ty" tran'quility
"-ive" re'flexive

Word with added ending	-ic	the syllable	eco <b>no</b> mic Geo <b>me</b> tric e <b>lec</b> trical
	-tion, -cian, -sion	before the ending	Technician graduation cohesion
	-phy, -gy, -try, - cy, -fy, -al	the third from	Pho <b>to</b> graphy biology geometry
	-meter	the last syllable	Pa <mark>ra</mark> meter Ther <mark>mo</mark> meter ba <mark>ro</mark> meter

Notes:\_\_\_\_\_



#### **Intonation:**

Improving sentence intonation is one of the key elements in your English pronunciation. Let's discuss the four basic types of word stress that lead to proper intonation in English.

#### **Tonic Stress**

Tonic stress refers to the syllable in a word which receives the most stress in an intonation unit. An intonation unit has one tonic stress. It's important to remember that a sentence can have more than one intonation unit, and therefore have more than one tonic stress. Here are some examples of intonation units with the tonic stress **bolded**.

```
He's waiting
He's waiting / for his friend
He's waiting / for his friend / at the station.
```

Generally, the final tonic stress in a sentence receives the most stress. In the above example, 'station' receives the strongest stress.

There are a number of instances in which the stress changes from this standard. Here are short explanations for each of the changes with example sentences to illustrate.

#### **Emphatic Stress**

If you decide to emphasize something, you can change the stress from the principal noun to another content word such as an adjective (big, difficult, etc.), intensifier (very, extremely, etc.) This emphasis calls attention to the extraordinary nature of what you want to emphasize.

#### For example:

That was a difficult **test**. - *Standard statement* That was a **difficult** test. - *Emphasizes how difficult the test was* 

- There are a number of adverbs and modifiers which tend to be used to emphasize in sentences that receive emphatic stress.
- extremely terribly completely utterly especially etc.



#### **Contrastive Stress**

Contrastive stress is used to point out the difference between one object and another. Contrastive stress tends to be used with determiners such as 'this, that, these and those'.

For example: I think I prefer **this** color. Do you want these or **those** curtains?

## <u>Contrastive stress is also used to bring out a given word in a sentence which will also slightly change the meaning.</u>

- **He** came to the party yesterday. (It was he, not someone else.)
- He **walked** to the party yesterday. (He walked rather than drove.)
- He came to the **party** yesterday. (It was a party not a meeting or something else.)
- He came to the party **yesterday**. (It was yesterday not two weeks ago or some other time.)

#### **New Information Stress**

- When asked a question, the requested information is naturally stressed more strongly.

#### For example:

Where are you from? - I come from **Seattle**, in the USA. What do you want to do? - I want to go **bowling**. When does class begin? - The class begins at **nine o'clock**.

- Use these various types of stress to help improve your pronunciation and understandability.

#### **Introduction to Linking**

Native English speakers have ways of naturally transitioning from word to word, a concept we call linking. One of the first obstacles a language learner faces in listening comprehension is in understanding individual words when many whole sentences are said at a natural speed. It is difficult for even students with excellent vocabulary and grammar to *un*link the words that native speakers naturally hook together in their regular pronunciation patterns. Even when this is overcome, and a listener can confidently understand a native speaker of English, the skill of learning to link words in his or her own speaking often does not naturally occur.



- The failure to fluidly link words together is not likely to cause the same miscommunication as incorrectly producing sounds; however, the payoffs for learning how to link are significant. Even if two speakers use identical vocabulary and grammar when speaking to a native listener, the speaker with more fluid linking will be perceived as more fluent as a result of that subtle secondary level of communication.
- In dialog, words are continually linked together until there is a reason to pause. These
  pauses happen where there is the spoken equivalent of a comma or period in the sentence.
  We can also add a pause into a sentence to add emphasis. To begin, we'll practice linking
  just a couple words at a time.
- While the general concept of linking requires blending one word into the next, this is easier said than done. Linking words together often requires saying sounds together that do not naturally occur together within words. For a student who has probably been taught to speak English by carefully studying and learning the pronunciation of individual words distinctly this is decidedly non-intuitive. The essence of linking is to provide bridge sounds between individual words, using the last and first sounds of the adjacent words as the foundations.
- Vowels are not blended when linking. With vowels, an extra sound is placed between the words to keep both words clear and understandable.
- It is normal to have difficulty with linking and blending. The number of possible combinations of sounds is immense and it is almost impossible to practice every possible combination. For this reason, we will practice linking and blending within groups of sounds and we will need to learn (or review) some linguistics vocabulary first to help us.

### <u>To sum up:</u> The techniques for transitioning from word to word are called *linking.*

#### - Linking Consonants and Vowels in American English Pronunciation

Consonants and vowels comprise the two largest categories of sounds in English. Vowels are the sounds created by the letters a, e, i, o, and u. The letters w and y also commonly create vowel sounds, and any word that ends in the letters w or y ends in a vowel sound.

#### - Linking consonants and vowels

Blending consonants with vowels is one of the easiest sorts of links for non-native speakers. To link a consonant sound to a vowel sound, the consonant sound is shared by both words. It sounds like the consonant is both the last sound of the first word and as the first sound of the following word.



- Listen to the phrases wake up and mice eat. Notice that there is no pause between the words. In fact, the middle consonant sound is shared so perfectly with both the first and the second words, that we cannot hear (from this limited context) a difference between the following phrases.
- wake\_up and way\_cup mice\_eat and my\_seat
- Wake\_cup and way\_cup sound exactly the same when properly linked. (Although this may seem ambiguous, native speakers are used to differentiating based on context.) The k sound links the words in the same way, regardless if the k sound is the last sound of the first word, or the first sound of the second word.
- *Mice\_eat* and *my\_seat* are also pronounced identically because the consonant sound (the *s sound*) is shared equally between both words in both phrases.

#### Linking a

- The word "a" is usually said as a schwa and sounds much like the <u>short u</u> sound unless it is being emphasized in a sentence for some reason.
- To link to the word "a" between two consonant sounds, there should be no silent gap between the word "a" and the words that surround it. It will sound like it is a single longer word instead of two or more distinctly separate words.

#### Linking the Word the

- The word 'the' is the fourth most frequent word in spoken English. In addition to the troubles many languages have with the voiced th sound at the beginning of the word, the vowel at the end of the word the has three different pronunciations depending on the first sound of the word that follows it:

the + consonant

the + vowel (except <u>long e</u>)

the + long e



#### Rule# 1: the + consonant

- Linking the to a word that begins with a consonant sound requires saying the vowel as a very quick schwa (an unstressed vowel sound which sounds like a short u sound) and linking it with the next word. Say the word the with almost no vowel sound at all.
- Listen to the following examples:
- the\_dog
   the\_biscuit
   The\_dog ate the\_biscuit.

#### Rule# 2: the + vowel

- Linking the to a word that begins with a vowel sound (except long e) requires pronouncing the final sound of the word the as a long e (the vowel sound in the word keep), then linking it with a y sound to the following word.
- Listen to the following examples:
- the\_y\_afternoon
   The\_y\_optometrist took the\_y\_afternoon off.

#### Rule# 3: the + long e

- Linking the to a word that begins with a long e requires pronouncing the final sound in the word the as a schwa, then linking it smoothly to the following word. This is very similar to linking the + consonant.
- Listen to the following examples:
- the\_emotions
   The\_emotions of the\_enormous catastrophe were strong.

#### Linking Continuous Consonants in American English pronunciation

- Fricative, nasal, glide, and liquid sounds are all similar types of sounds in that they are all continuous consonant sounds; they are the same from beginning to end.



#### Linking the same continuous consonant

- In American English pronunciation, when one word ends with the same continuous consonant sound as the next word begins with, the sound is only said one time and shared with both words. There should be no break or pause between the words.
- Listen to the following linked phrases.
- enough\_food wants\_some\_more
- In the phrases *enough\_food* and *wants\_some\_more* there is no pause between the words. In fact, the middle consonant sound is shared so perfectly with both the first and the second words that we cannot tell that the consonant occurs twice. Don't let different spellings for the sounds confuse you.
- Listen to this dialog between Squid and Wilma. Notice the same-fricative links.
- SQUID: Do we have enough\_food for the party?
   WILMA: yeah, but Henry wants\_some\_more ice. There's only enough\_for each glass to be half\_full.

#### Linking Different Continuous Consonants

- When linking different continuous consonant sounds, one sound should blend into the next with no break between words and without accidentally adding an extra vowel sound between the words. Because these sounds often don't occur next to each other within words, it may take extra practice at first to smoothly join these sounds together.
- Listen to the following linked phrases.
- because\_she fresh\_fruit

**In the phrases because she and fresh fruit there is no pause between the words.** The consonant sounds blend evenly and smoothly from one sound to the next.

- Listen to the dialog between Squid and Wilma. Notice the continuous consonant links.
- SQUID: It's\_still\_snowing, isn't it? WILMA: No, it's\_raining\_now.



#### <u>To sum up:</u>

- Because fricative, nasal, glide and liquid sounds are continuous, they can blend smoothly from one sound to the next. No silent gaps or additional vowel sounds should get added between linked continuous consonants.

#### Linking from the letter t in American English Pronunciation

- The letter *t* is one of the most versatile letters in English pronunciation. In American English, there are four common pronunciations used for the letter *t*. There are huge variations of the pronunciation of the letter t among the different large English dialect groups (British, Australian, and American). The rules listed here**cannot** be used as guides for any dialect other than American English pronunciation.

#### Basically, the letter t can:

- 1. Sound like a regular t sound (as in the word *time*
- 2. Sound like a quick d sound (as in the word *little*
- 3. Become a glottal stop (as in the word *partner*
- 4. Be ignored and have no sound at all (as in the word *center*



Notes:	

#### <mark>-13-</mark> Linking Sounds

#### Linking Discontinuous Consonants in American English Pronunciation

- Stops and affricates are called discontinuous consonant sounds because they briefly stop all air, then create sound when the air is released. Because there are two parts to these sounds, linking them may cause the sound to change.
- *Stops* are sounds that are created when the air is stopped from leaving the vocal tract for a short amount of time, then released smoothly.
- *Affricates* are sounds that are created when the air is stopped from leaving the vocal tract for a short amount of time, then released with a smaller opening, causing friction.

#### Linking to a discontinuous consonant

- Linking *to* a stop or affricate is simpler than linking *from* a stop or affricate to another sound. To link to a stop or affricate from a continuous consonant sound or vowel sound, simply blend the first sound into the beginning of the stop or affricate. No pause should be added between the sounds.
- Listen to the phrases *can't\_ache* and *can\_take*. Notice that there is no pause between the words. In fact, the first sound blends smoothly into the beginning of the stop or affricate sound, and the stop or affricate is said normally. We cannot tell (from this limited context) the difference between the two phrases.
   *can't\_ache* and *can\_take*

#### Linking from a discontinuous consonant

- When a word that ends in a stop or affricate is linked to another word, the stop or affricate is often not fully said. Oftentimes, the air is stopped in the vocal tract as normal, but the release of the air is said as the first sound of the next word. This also happens within words with common consonant blends, like b+r (bright) or c+r (cream) or even with three consonants in a row, s+c+r (scream).
- b+r, bright: If the word *bright* is said correctly, the lips are closed for the <u>b sound</u>, and the <u>r sound</u> is said immediately as the lips open.
- c+r, cream: With the word *cream*, the <u>r sound</u> begins at the same time as the <u>k sound</u> is released.
- s+c+r, scream: With the word *scream*, the <u>s sound</u> continues until the air is stopped for the <u>k sound</u>, and the <u>r sound</u> begins at the same the as the <u>k sound</u> is released. Sounds flows evenly from one to the next.



- The technique for linking adjacent consonants within words is the same as native English speakers use to link discontinuous consonants between different words; the air is stopped in the vocal tract as normal, but the release of the air is said as the first sound of the next word.
- Notice in the phrases Kate's creams and Kate screams, that there are two stops, the t sound and the k sound. Both phrases link t + s + c + r. The t sound is released as the s sound, and the k sound is released as the r sound. The <u>t sound</u>, <u>s sound</u>, <u>k sound</u>, and <u>r sound</u> all link with exactly the same technique, no matter if the s sound is the final sound of the first word, or the first sound of the second word. We cannot hear (from this limited context) a difference between the following phrases.
- Kate's\_creams and Kate\_screams PlayListen to the following linked phrases.keep\_thinking last\_sunday
- With linking, speakers need to learn to link sounds that are not commonly near each other within words. For example, in the phrase keep thinking, we link the <u>p</u> sound to the <u>th</u> sound. There are no words in English language (with the exception of compound nouns) that have a p sound followed by a th sound. However, the linking between these words occurs the same as it does when other words link a stop to another sound. With this phrase, we link the words by stopping the air with our lips, as we normally would for the p sound, but we release the air with the th sound.
- With the phrase *last\_Sunday*, we link the words by stopping the air with our tongue for the t sound, but release it as the s sound.

#### Linking discontinuous consonants to the same sound

- There are two pronunciation options for when a stop or affricate is linked to the same sound; (1) the sound is may only said one time, and shared with both words or (2) the first sound may be said very quickly with only a tiny release of air between words. Listen to the following linked phrases. take\_care (linked stops) orange\_juice (linked affricates) <u>Play</u>
- When linking the same stop sound, it is more likely that the sound is said only once, as in the example take\_care, and shared with both words. When linking affricates, the sound may be said twice, but said very quickly the first time, as in the example orange\_juice.



#### <u>To sum up:</u>

To link from a discontinuous consonant to another sound, the air is stopped in the vocal tract as normal, but the release of the air is said as the first sound of the next word. If the linked discontinuous consonant is to the same sound, different techniques may apply.

#### Linking from the letter t in American English Pronunciation

The letter *t* is one of the most versatile letters in English pronunciation. In American English, there are four common pronunciations used for the letter *t*. There are huge variations of the pronunciation of the letter t among the different large English dialect groups (British, Australian, and American). The rules listed here**cannot** be used as guides for any dialect other than American English pronunciation.

#### **Basically, the letter t can:**

- 1. Sound like a regular t sound (as in the word *time*
- 2. Sound like a quick d sound (as in the word *little*
- 3. Become a glottal stop (as in the word *partner*
- 4. Be ignored and have no sound at all (as in the word *center*
- The rules for these alternative sounds are discussed in depth in the <u>when t doesn't sound</u> <u>like t</u> lesson.
- It is important to realize that the rules for the letter *t* are still true when the *t* sound is the final sound of a word, linking to the word that follows it. Listen carefully to the following examples.

Sound like a regular t sound

SQUID: It took two days to type the entire story. WILMA: Why did it take so long? SQUID: I spilled tea on it, so I had to retype it.

#### Sound like a quick d sound

SQUID: We should meet at Anne's after the meeting tomorrow. WILMA: I'll think about it.

Become a glottal stop

SQUID: Did you eat my sandwich? WILMA: Yeah, I forgot my lunch at home. SQUID: So you ate mine?

#### Be ignored and have no sound at all

SQUID: We should buy more cookies. A percent of the profit goes to charity. WILMA: I don't really think that's why you want them!

#### <u>To sum up:</u>

The sounds before and after the *t* sound, namely vowel sounds, the *r* sound, *l* sound, *m* sound and *n* sound all can alter the letter *t* pronunciation. The *t* sound is also dependent on its placement in a word and syllable stress for determining the most likely pronunciation.

#### **Linking Vowels**

Most sounds are linked together by blending one sound into the next (linking consonants and vowels, linking continuous consonants), or by combining the sounds together (linking stops and affricates). When linking a vowel to another vowel, however, the sounds are not blended together. Instead, Americans link vowels by adding a *y* sound or a *w* sound between the words.

Example: linking vowels with a *y* sound I\_y\_admire <u>Play</u>

Example: linking vowels with a *w* sound do\_w\_it

- Many non-native speakers tend to do one of two things when linking vowels; they either blend the vowels (which makes the sounds less clear), or they briefly stop all sound by closing the airflow at the back of the throat (called a glottal stop). While the glottal stops cause fewer miscommunications than blending vowels into one another, it does create speech that sounds choppy and non-fluent when it is used incorrectly.
- -
- To create a smooth, fluid link between a word that ends in a vowel sound and a word that begins with a vowel sound, a quick *y* sound or *w* sound is added between the words, connecting one word to the next. This allows the listener to perceive both words as separate, while never needing to stop the airflow between words.
- Deciding whether to link vowels together with a *y* sound or a *w* sound will eventually come naturally to the speaker. Linking with the wrong sound will feel and sound awkward.



- Try saying the phrases with a *w* sound instead to hear the difference between a correct and incorrect pronunciation.

I\_y\_admire very\_y\_old he\_y\_asked P

- Try saying the phrases with a *y* sound instead to hear the difference between a correct and incorrect pronunciation.

do\_w\_it now\_w\_on new\_\_w\_ice skates

#### **To review Linking Sound**

To link a consonant sound to a	wake_up and way_cup
vowel sound, the consonant sound	mice_eat and my_seat
is shared by both words.	,-

#### Linking the Word the

#### Rule# 1: the +consonant

the\_dog the\_biscuit The\_dog ate the\_biscuit.

#### Rule# 2: the + vowel

the\_y\_afternoon The\_y\_optometrist took the\_y\_afternoon off.

#### Rule# 3: the + long e

the\_emotions The\_emotions of the\_enormous catastrophe were strong.

#### Linking the same continuous consonant

enough\_food wants\_some\_more

# <u>أم سعد 4</u>

#### Linking Different Continuous Consonants

SQUID: It's_still_snowing, isn't it?	because_she
WILMA: No, it's_raining_now.	fresh_fruit

#### Linking from the letter t

Sound like a regular t sound (as in<br/>the word timeSound like a quick d sound (as<br/>in the word littleBecome a glottal stop (as in the<br/>word partnerBe ignored and have no sound<br/>at all (as in the word center

### Notes:\_\_\_\_\_

<mark>-14-</mark> **Review: Exercises** 

#### Vowels and diphthongs

- i as in tree /tri/
- I as in insect /Insekt/
- c as in bet /bct/
- æ asin cat /kæt/
- a as in car /ka/British, /kar/American
- n as in bought /bot/
- o as in saw /so/
- ບ as in as in foot /fut/
- u as in boot /but/
- ∧ asinup /∧p/
- 3 as in fur /f3/ British, /f3r/ American
- e asinago /elgeu/
- er as in play /pler/
- eu as in know /neu/
- ar as in sky /skar/
- au as in how /hau/
- or as in boy /bor/
- 10 as in near /rro/ British, /rror/ American
- ea as in where /wea/ British, /wear/ American
- ue as in pure /pjue/ British, /pjuer/ American

1 பி பி பி

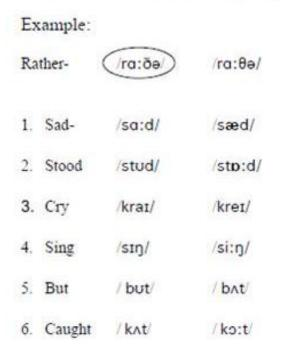
UƏ sure*		
61 here		
53 there		
o U phone		
5. S		
amother		
IC		
e.I shape		
a.U shout		[en]
aI		you could say [[0:] instead of [[ua]
U: boot		ni [;c}] /
ς d	8	could say
:c horse*		n e.g. you
pot		prehensio
I: heat		iffect com
I M	2	foes not a
5 bread		* to pronounce /ua/ words as /o:/ does not affect comprehension e.g.
ਲ ਡ		sprow /et
Caft		nounce /u
A cut		* to pror

VOWEL CHART FOR STANDARD BRITISH ENGLISH

أم سعد 4

Consonants p as in play /pler/ b as in boy /box/ t as in tree /tri/ d as in dog /dog/ k as in cat /kæt/ g as in got /got/ t{ as in chin /t{rn/ dz as in judge /dzudz/ f as in fine /farn/ v as in visit /vizet/ 8 as in thin /8rn/ 6 as in then /6cn/ s as in sick /sik/ z asinzoo /zu/ 5 as in shine /sam/ 3 as in vision /vign/ h as in how /hau/ m as in much /mAts/ n as in now /nau/ n as in sing /sin/ as in leg /leg/ 1 r as in read /rid/ or /rcd/ j as in yes /jcs/ w as in wet /wct/

Circle the correct phonetic transcription.



1 பி பி பி பி



7. Nice	/ naɪs/	/ neɪs/
8. Toy	/tor/	/teɪ/
9. Fair	/ feə/	/ fuə/
10. Strong	/ struŋ/	/ stroŋ/
11. Wild	/weɪld/	/waɪld/
12. Cheese	/ ʃi:z/	/ tʃi:z/

#### Choose the correct answer

#### 1. Cut

a. /kat/ b. /ks:t/ c. /ku:t/

#### 2. Jar

a. /fa:/ b. /dae/ c. /da:/

#### 3. Food

a. /fAd/ b. /fod/ c. /fu:d/

#### 4. Very

a. /vəri:/ b. /vari:/ c. /veri:/

#### 5. Show

a. /dguə/ b. /feə/ c. /fəu/

#### 6. Young

а. /јлŋ/ b. /тлŋ/ с. /улŋ/

#### 7. Pleasure

a. /ple3a/ b. /pla:fa/ c. /plefa/

#### 8. No

a. /nuə/ b. /nəu/ c. /no1/

#### 9. Oil

a. /o:l/ b. /o1l/ c. /uəl/

#### 10.Turn

a. /tan/ b. /ta:n/ c. /ton/

#### 11.Fort

a. /fa:t/ b. /fat/ c. /fo:t/

# **ל חסר 4**

#### **Phonetics Exercise**

A Easy ones: Transcribe the phonetics into words.

Phonetics	Word	Phonetics	Word
/ bed /		/ de1 /	
/ dɒg /		/ mæn /	
/ bɪg /		/ wumən /	
/ soil /	Word	/ g3:l /	

B Rosetta Stone: Use the examples to decipher the words.

F	Phonetics	Word	Phonetics	Word
/	o:lðəu /	although	/ dzeimz /	James
/	' b3:θde1 /	birthday	/ kwiz /	quiz
/	bəuθ /	both	/ <sup>'</sup> teləvizən /	television
/	't∫a:m1ŋ /	charming	/ jes /	yes

Phonetics	Word	Phonetics	Word
/ 's:lweiz /		/ ais /	
/ əˈmeɪzɪŋ /		/ 'ıntəvju /	
/ ' <b>ɔ:fəl</b> /		/ 'ıntrəstıŋ /	
/ bo:t /		/ la:f /	
/ kam /		/ lav /	
/ 'kʌzən /		/ 'mʌnı /	,
/ 'draiviŋ /		/ mjʊˈzi:əm /	
/ 1g'zə:stid /		/ 'peərənts /	
/ aiz /		/ saiəns /	
/ 'feivrət /		/ sins /	
/ faind /		/ sməuk /	
/ˈfɒləud /		/ to:k /	
/ frenz /		/ to:1 /	
/ gest /		/ 'vedʒtəbəl /	
/ 'hedeik /		/ 'wa:drəub /	



1 Underline the word in each group which does NOT sound the same.

1	brake	break	brick	5	hall	hole	whole	9	soon	son	sun
2	dear	deer	die	6	know	no	now	10	soil	sole	soul
3	farther	father	further	7	meat	meet	met	11	suit	suite	sweet
4	hear	here	hire	8	read *	red	ride	12	weak	week	wick
* in the past											

B Underline the syllable that contains schwa in each word or phrase.

- 1 ago
- 2 mother
- 3 The man
- 4 Fish and chips
- 5 Oh no. Not again.
- 6 What's for lunch?
- 7 He can play football.
- 8 Look at that funny man.
- 9 What's it all about then?
- 10 I'm sorry but she's not in.
- 11 Did they go to New York?
- 12 She can't come from Sydney.
- 13 Can she come back tomorrow?

1 Short and long vowels: in the following groups of words <u>underline</u> the word which contains the short form of the vowel.

1	march	heart	fun	calm	5	rich	meal	reach	eat
2	farm	mark	vase	come	6	caught	what	bought	port
3	but	smart	march	can't	7	short	taught	sport	dot
4	each	wheel	hill	bean	8	full	pool	fool	Luke



2 The stress or accent on English words.

Look at the chart below. Each number represents a syllable. The <u>underlined</u> or big number represents the stressed syllable. Place the words under the chart into the correct columns.

	<u>1</u> -2-3		1- <u>2</u> -3	1	1-2- <u>3</u>
1		10		15	
2		11			
3		12			
4		13			
5		14			
6				I	
7					
8					
9					

A Place the words into the columns on the vowel chart. Place only one word in each column.

bed	gone	might	shoe
fair	hill	now	soil
farm	hole	poor	son
four	man	push	the
gear	mate	seem	word

#### VOWEL CHART FOR STANDARD BRITISH ENGLISH

A cut	a: cart	æ cat	E bread	I hit	I: heat	10 hot	D: horse*	ບ book	U: boot	aı bite	au shout	CI shape	ЭI boy	ə moth <u>er</u>	31 girl	อบ phone	EƏ there	19 here	ปัจ sure*
																		4	
								-											
* to pror	nounce /u	a/ words	as /ɔ:/	does not a	iffect com	prehensic	n e.g. you	could say	/[∫ɔ:] in	stead of (	]ິງນອ]								



	Phonetics	Word	Phonetics	Word
1999 - 200 -	/bɛə/	• • • • • • • • • • • • • • • • • • •	/kık/	······································
	/bɪə/		/ɡəʊ/ /tiːm/	
	/b3:d/		/ti:m/	
	/bɔ:n/		/mu:n/	
	/bat/		/sta:t/	
	/fæn/		/jʊː/	

B Transcribe the phonetics into words and then place them in the vowel chart.

C Use your dictionary or your teacher to match the words with their vowel sounds.

Words ending in vo	Words with long vowels			
fine	/eɪ/	arm	/3:/	
name	/i:/	born	/a:/	
note	/aɪ/	curl	/ว:/	
rule	/əʊ/	feet	/i:/	
scene	/บ:/			
		l		

D Use your dictionary to add the phonetic transcriptions. What is strange about each column?

want	 come	 cough	 dream	•••••
was	 done	 thought	 head	
watch	 <u>mon</u> ey	 though	 heart	
what	 month	 through	 real	

والصلاة والسلامر على نيينا محمد وعلى آلدوصحبه أجعين

اننهت المادة ، لا تنسوني من دعائكم فدعوة الاخ لاخيه المسلمر في ظهر الغيب مجابه

دعواتي مثنياتي لكمر بأعلى الدمرجات في الدامرين

## Contents

Orientation's Class	2
First Class	5
Phonetics and Phonology and their types What Phonological knowledge permits a speaker to Organs of Speech : The Vocal Tract, Parts of the Mouth, Glottis, Vocal Cords, Diagram of Human Head. The Concept of Phoneme	
SOUNDS OF ENGLISH: Consonants	10
The Place Of Articulation	
Manner of Articulation	
IPA Chart	
Terms: Phonemes, Allophones,	
minimal pairs, Complementary Distribution, Free variation.	
Third Class Exercise	17
Fourth Class Vowels	23
5 <sup>th</sup> Class	30
Short & Long Vowels with Diagrams	
Diphthongs,	
Triphthongs & Glides	
6th Class Phonetic Transcription	36
<sup>7th</sup> <b>Class</b> Syllable Structure in English Lets study it	42
8 <sup>th</sup> Class Syllables Practice	48
9 <sup>th</sup> Class	53
Strong and Weak Syllables	
Ths Shwa	
Close front and close back vowels.	
The Nature of Stress	
Word stress rule	
Sentence stress in English	~~
10 <sup>th</sup> Class Stress	60
11 <sup>th</sup> Class Stress & suffixes	68 75
12 <sup>th</sup> Class Intonation & Sound Linking	75
13 <sup>th</sup> Class Linking Sounds	82
14 <sup>th</sup> Class Review: Exercises	88
Contents	96

<mark>ל עבר</mark> 4



"Phonetics and Phonology" introduces the main areas in the study of sounds in human language. It covers the main areas of articulatory Phonetics of English. It focuses on the phonology of English starting from the units of the phoneme and the syllable. It also includes the prosodic features of stress and intonation.

منفن طلاب وطالبات جامعة المالية والمالية اكبر ملتقن اكاريمن لطلاب وطالبات الجامعات السعورية وعمد الأمام سلا

http://www.ckfu.org/vb/